

Bowling Green's New Coach — Bill Fitch

1967-68 SCHEDULE

Date	Opponent	Time
Dec. 2	at Iowa	_8:30 p.m.
Dec. 9	at St. Joseph's	_9:00 p.m.
Dec. 12	BALL STATE	_8:00 p.m.
Dec. 14	Niagara (Cleveland Arena)	
Dec. 16	NORTHERN ILLINOIS	8:00 p.m.
Dec. 20-21	at Marshall Tournament	
Dec. 22	at Syracuse	8:30 p.m.
Jan. 3	at Toledo	
Jan. 6	MARSHALL	_1:45 p.m.
Jan. 13	MIAMI	_8:00 p.m.
Jan. 16	KENT STATE	_8:00 p.m.
Jan. 20	WESTERN MICHIGAN	_8:00 p.m.
Jan. 27	at Miami	_1:45 p.m.
Feb. 3	at Marshall	_8:00 p.m.
Feb. 7	at Ohio University	_8:00 p.m.
Feb. 10	AKRON	_8:00 p.m.
Feb. 14	TOLEDO	_7:30 p.m.
Feb. 17	at Western Michigan	_1:45 p.m.
Feb. 19	at Loyola	_9:00 p.m.
Feb. 21	at Kent State	_8:00 p.m.
Feb. 24	OHIO UNIVERSITY	
Feb. 28	at Virginia Tech	8:00 p.m.
Mar. 2	DEPAUL	8:00 p.m.



Bowling Green State University 1967-68

BASKETBALL

TABLE OF CONTENTS

1967-68 Schedule	Inside Cover
The Outlook	
1966-67 Results	4
Meet The Falcons	5-10
1966-67 Statistics	11
The Opponents	
Freshman Schedule and Roster .	
The Coaches	
Roster and Depth Chart	
Records and All-Time Results	
MAC Records	
BGSU Information	Inside Back Cover

THE 1967-68 OUTLOOK

Bowling Green State University moves into the 1967-68 basketball season with a total of six lettermen back from the 1966-67 club that compiled an 11-13 mark and finished in fourth place in the Mid-American Conference.

Out of the six veterans, four were starters with last year's squad while the other two were part-time starters and top-flight reserves so Coach Bill Fitch will step into his first year at Bowling Green with an experienced crew.

Discussing the 1967-68 team, Fitch stated, "the early non-conference schedule is rugged but if we mature and 'jell' during these games, we could have a good club in January and February."

"The spirit has been excellent on this team since we are a senior dominated club and they want one winning season before joining the alumni ranks."

This season's returning letter winners are forwards Walt Piatkowski, Joe Henderson and Carl Assenheimer along with center Al Dixon. Two experienced back court players, Al Hairston and Dick Rudgers, are also back with the Falcons.

Bowling Green's veteran crew for the 1967-68 season was cut from seven to six when letter winning guard Rich Hendrix was forced out of action with a knee injury that failed to respond to treatment.

Hendrix was Bowling Green's third leading scorer last season as he averaged 12.0 points a game and also served as the Falcons captain. As a sophomore, Hendrix averaged 10.5. He was a starter for two years.

Piatkowski figures to supply much of the 1967-68 fire power for the Falcons. For the past two campaigns, he has led the Bowling Green five in the scoring column and as he moves into his senior season, he is now the ninth leading all-time scorer at BGSU.

As a sophomore, Piatkowski drilled through 442 points for an 18.4 average before coming up with 534 points and a 22.3 mark as a junior. So, he has now accounted for 976 points in two seasons. If he has another fine year, he could move as high as fourth place in the all-time list and therefore rank behind only Howard Komives, Jim Darrow and Charles Share.

Piatkowski won the Mid-American Conference's scoring title in 1965-66 and was also named to the first string All-MAC unit. This past campaign, he was second in loop scoring and earned a second team All-Conference berth.

While Piatkowski has always been a consistent

scorer at Bowling Green, he figures to get plenty of help this season from the other five letter winners plus a good sprinkling of sophomores and non-letter winning juniors.

Hairston finished in double figures last year with a mark of 15.4 while Dixon was just out of double figures with a 9.9 average. Henderson, Rudgers and Assenheimer averaged 7.0, 5.3 and 5.6 points a game respectively.

In 1966-67, Bowling Green averaged 78.8 points a game and as the Falcons move into the 1967-68 campaign, nearly 70 of those points are still incorporated into BGSU's attack.

So, the Falcons figure to have adequate fire power in the lineup. With Dixon, who stands 6-9, Piatkowski, who comes in at 6-8, Henderson, 6-5, Assenheimer, 6-4, and John Heft, who measures out at 6-7, Bowling Green also figures to be able to compete with most squads in the rebounding department.

Heft, Mark Hoffman, who stands 6-4, and John Compton all saw limited action with Bowling Green's 1966-67 team and could figure into the Falcons 1967-68 plans along with five sophomores, Mark Hennessey, Dennis Cavanaugh, Zip Zuber, Wayne Kroll and Sid Rodeheffer.

Zuber paced last year's freshman team in the scoring column as he compiled a 14.3 average while Kroll was just a notch behind at 14.2. Hennessey and Cavanaugh also showed they know how to put the ball through the hoop as they finished at 11.9 and 9.5 respectively.

BOWLING GREEN'S STRENGTHS AND WEAKNESSES THIS YEAR:

Size: As a starting unit, Bowling Green should match up pretty well with most teams on the Falcons' 1967-68 schedule. However, the reserves drop off sharply in the height department.

Speed: The 1967-68 Falcons find themselves just a little below average in this department for the type of schedule they play. The offensive speed is fine but the defensive speed is below par.

Shooting: Bowling Green finds itself adequate in the shooting department with players like Walt Piatkowski and Al Hairston figuring to take the majority of BGSU's attempts from the field.

Depth: In this department, the Falcons are questionable as the season gets underway. The front court figures to be more of a problem than the back court for Bowling Green.

1966-67 RESULTS

Overall: W 11, L 13 MAC: W 5, L 7

BG		OPP.
97	Ball State	
68	WITTENBERG	60
90	MICHIGAN	
81	WISCONSIN	
57	Niagara	
78	Northern Illinois	
73	Princeton	
75	Michigan State	
77	LaSalle	
94	TOLEDO	
74	MARSHALL	
76	KENT STATE	
62	Miami	
72	DePaul	73
70	Western Michigan	
104	FINDLAY	
82	OHIO UNIVERSITY	
68	MIAMI	
85	Marshall	
83	Toledo	
95	WESTERN MICHIGAN	
59	Kent State	61
77	Ohio University	
93	LOYOLA	

Home Record: 7-4

Away Record: 4-9

ALL-TIME RECORDS WITH 1967-68 OPPONENTS

		Last	Score		Ser	ies	
Team	Last Game	BG	OPP	Games	Won	Lost	
Iowa	New Opp	onent	t in the second s				
St. Joseph's		55	98	3	0	3	
Ball State		97	87	2	2	0	
Niagara		57	68	4	2	2	
Northern Illinois		78	79	3	2	1	
Syracuse		89	106	4	1	3	
Toledo		83	103	72	38	34	
Marshall	1966-67	85	89	28	15	13	
Miami		68	75	34	13	21	
Kent State		59	61	53	33	20	
Western Michigan		95	82	32	23	9	
Ohio University		77	76	40	22	18	
Akron		38	47	3	0	3	
Loyola		93	110	31	17	14	
Virginia Tech		ponen	t				
DePaul		72	73	16	7	9	

MEET THE FALCONS

FORWARDS

CARL ASSENHEIMER

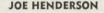
6-4, 210 Age: 21

Assenheimer is a better than average shooter who could develop into a good scorer if he improves his offensive moves . . . his experience and capabilities of playing more than one position add to his value as far as the 1967-68 squad is concerned . . . needs to improve his defensive work . . . Assenheimer has earned two letters with the Falcons while seeing

before the second secon he found the range on 112 points in 20 games for a 5.6 mark . . . averaged .420 from the field and .545 from the charity line ... he had his best 1966-67 game against Northern Illinois as he scored 18... in two seasons, Assenheimer has now scored 203 points with the Falcons ... At Tiffin Columbian High School, Assenheimer earned All-League and honorable mention All-State honors ... he lettered for three years while playing all three nositions three positions . . . Assenheimer set Columbian's scoring record with 39 points.

1966-67 VARSITY RECORD

G FGA FGM Pct. FTA FTM Pct. Rbnd. Avg. PF TP Avg. 20 112 47 .420 33 18 .545 62 3.1 27 112 5.6 20 112 47 .420 33



6-5, 200 Age: 24

Henderson must be labeled as old reliable . . . he is the oldest player on the 1967-68 squad . . . however, he is a good, sound basketball player with a fine mental attitude . . . good defensive player . . . his offensive work will improve this season if

offensive work will improve this season if he looks for the scoring opportunities more often and works on his offensive moves . . . deceptive rebounder for his size . . . lettered with the Falcons in 1966-67 as he stepped right into a starting berth after coming to Bowling Green from Allan Hancock Junior College in Santa Maria, California . . . finished as Bowling Green's fifth leading scorer last year as he connected for 153 points in 22 games for a 7.0 average from the field for 153 points in 22 games for a 7.0 average . . . from the field, he hit on .436 of his shots while making .773 from the foul line . . . also owned BGSU's third highest rebounding mark as he averaged 7.8 . . . his finest game in 1966-67 came against Marshall as he scored 15 points and collected 11 rebounds . . . in the scoring department, he was in double figures eight times while he also collected 10 or more rebounds in eight games . . . Henderson played his high school basketball at Detroit Northeastern under Bowling Green's varsity assistant coach Bob Conibear . . . with the Northeastern Falcons, Henderson lettered for two years as a forward.

1966-67 VARSITY RECORD

G	FGA	FGM	Pct.	FTA	FTM	Pct.	Rbnd.	Avg.	PF	TP	Avg.
22	117	51	.436	66	51	.773	171	7.8	67	153	7.0



Senior

Detroit, Mich.

Senior Tiffin

MARK HOFFMAN



6-4, 190 Age: 20

Junior Bellevue

A real hustler . . . probably excels at the defensive end of the court more than any other of the underclassmen . . . needs game experience but he could benefit the Falcons a great deal in the later stages of the 1967-68 schedule . . . Hoffman was a member of Bowling Green's 1966-67 squad

but he didn't see enough action to letter . . . he appeared in six games and shot 1.000 from the field as he put in a field goal against Loyola . . . he was the second leading scorer on Bowling Green's 1965-66 freshman squad as he poured through 241 points for a 14.2 average . . . his best effort of the season came against Findlay College as he totaled 27 . . . Hoffman earned a total of nine letters at Bellevue High School . . . in basketball, he lettered for three years as a forward and center and made the All-League squads for two seasons . . . also lettered in football and golf. 1966-67 VARSITY RECORD

Avg. FGA FGM Pct. FTA FTM Pct. Rbnd. Avg. PF TP G 6 1 1.000 0 0 .000 0 0.0 1 2 0.3

WALT PIATKOWSKI

6-8, 220 Age: 22

Senior Toledo

Piatkowski worked hard during the offseason in an effort to make his senior year a great one . . . an excellent shooter who with a little more work could easily become an excellent passer . . . needs work on rebounding and defensive play these are two areas he could become very good at with the proper self discipline . . .

if his rebounding and defensive work con-tinue to improve, he could be a fine pro prospect . . . Piatkowski has paced the Falcons in the scoring department for the past two seasons . . . last year, he connected for 534 points in 24 outings for a 22.3 average . . . hit on .465 of his shots from the field and .741 from the line . . . he was also the Falcons second leading rebounder with a 9.1 average . . . his best scoring efforts came against Michigan and Toledo in 1966-67 as he fired in 33 points in both contests . . . took off 15 rebounds against Western Michigan . . . averaged 18.4 points a game as a sophomore . . . in his first season, he finished with a high production of 32 points against Syracuse . . . All Mid-American Conference first team selection as a sophomore and a second team pick as a junior . . . led the conference in scoring in 1965-66 with an 18.9 mark then came in second last year with an average of 23.0 . . . he has now scored 976 points in his first two years to rank as Bowling Green's ninth highest all-time career scorer . . . great scorer with all the shots . . . with the Toledo Woodward High School Polar Bears, Piatkowski was an All-City, All-State and honorable mention All-American . . . lettered for three years at Woodward.

1966-67 VARSITY RECORD

 FGA
 FGM Pct. FTA
 FTM
 Pct.
 Rbnd. Avg.

 488
 227
 .465
 108
 80
 .741
 218
 9.1
 G PF TP Avg. 534 22.3 24 82



6-4, 180 Age: 19

ADRIAN ZUBER

Sophomore Lima

Zuber's adjustment from freshman basketball to the varsity level has been slower than Bowling Green's coaching staff would like . . . man without a position in that he is an almost guard and an almost forward . . . how he develops in weak areas of speed and aggressiveness will determine where and how much he will play for the Falcons . . . Zuber had a fine year with



the 1966-67 freshman squad as he averaged 14.3 points a game ... he connected for 215 points in 15 games ... took 199 shots and hit on 94 for a .472 percentage ... also hit on 27 of 42 charity shots and averaged 6.3 in the rebounding department while playing forward for the Falcons ... scored 20 or more points in three games with his high coming against Ohio Northern as he drilled in 24 points on 10 field goals and four foul shots ... came to Bowling Green after a fine career with the Lima Shawnce High School Indians ... lettered for three years as a forward and gained All-League, All-City, All-District and honorable mention All-State honors. the 1966-67 freshman squad as he averaged 14.3 points a game honorable mention All-State honors. 1966-67 FRESHMAN RECORD

G FGA FGM Pct. FTA FTM Pct. Rbnd. Avg. PF TP Avg. 15 199 94 .472 42 27 .643 85 6.3 41 215 14.3

CENTERS AL DIXON

6-9, 220 Age: 21

Dixon's ability to rebound is his strength and he could be even better in this department with more work and effort on his part . . . has shown great dedi-cation to improve during the preseason drills . . . Dixon doesn't know how good he can be offensively . . . if he will push

himself, he will be a great assist to this 1967-68 squad... Dixon has lettered with the Falcons for the past two seasons while holding down the first string center post . . . as a sophomore, he totaled 170 points for a 7.1 average while also averaging 11.0 in the rebounding department . . . that campaign, he ended up as the third leading rebounder in the Mid-American Conference as he also tied Nate Thurmond's single-game rebounding record at BGSU by taking off 31 against Northern Illinois . . . last season, Dixon finished as Bowling Green's fourth leading scorer as he came up with 207 markers and a 9.9 average in 21 games . . . also increased his rebounding average as he finished at 11.3 . . . in two seasons, Dixon has now collected 377 points and 501 rebounds with the Falcons . . . he turned in his best game last year against Marshall as he scored 25 points and had 10 rebounds . . . his high in the rebounding department was 20 against Miami . . . with the Scott High School Bulldogs, Dixon lettered for two years at center and landed a second team All-City berth as a senior . . . he was an honorable mention All-City selection as a junior.

1966-67 VARSITY RECORD FGA FGM Pct. FTA FTM Pct. Rbnd. Avg. PF 178 80 .449 82 47 .573 237 11.3 72 G TP Avg. 9.9 21 207

6-7, 200


Age: 21

JOHN HEFT

Junior Columbus

During the preseason drills, Heft continued to show steady improvement . . . he won't dazzle you with any great strengths but his desire and the fact that he keeps plugging away, wears you down . he lost plenty of weight during the off-season and this has helped his agility

Al Dixon . . . Heft saw some action with the 1966-67 Falcons but not enough to carn a letter . . . He appeared in three contests and took three shots, connecting on one . . . with the 1964-65 freshman team, Heft appeared in 14 games and averaged 8.2 . . . he missed the entire 1965-66 campaign with injuries Heft is a left hander and this chould help his cause Heft is a left hander and this should help his cause . . . he is also a pitcher with Bowling Green's baseball squad . . . at Columbus Whetstone, Heft landed an All-League berth while lettering for three years as a forward . . . he also lettered for



Senior Toledo



three years as a pitcher with the Braves and pitched a perfect game his freshman season.

1966-67 VARSITY RECORD FGA FGM Pct. FTA FTM Pct. Rbnd. Avg. PF TP Avg. G 3 3 1 .333 0 0 .000 3 1.0 3 2 0.7

WAYNE KROLL

6-4, 180 Age: 19

Kroll is a poor man's Walt Piatkowski in that he stands just 6-4 but has all the offensive shots . . . speed and moves on both offense and defense are against him and he will need to improve in both of and the with need to improve in both of these areas if he is to see much action with the varsity this season . . . Kroll moves up to the varsity after finishing as the second leading scorer on the 1966-67 freshman squad . . . in 15 games, Kroll drilled in 213 points for a 14.2 average . . . he hit on .395 of his shots from the field and .804 from the foul line _____ he was the second leading

and .804 from the foul line . . . he was the second leading re-bounder on the squad with a 9.5 average . . . Kroll scored 20 or more points in four games with his high coming against Kent State as he accounted for 24 markers . . . at Massillon Perry High School, Kroll lettered for three seasons as a forward while landing a host of honors including All-League and All-County . . . he also lettered for two years as a high jumper with the track squad . . . holds Perry's career rebounding record and was also an excellent foul shooter with the Panthers.

1966-67 FRESHMAN RECORD

G FGA FGM Pct. FTA FTM Pct. Rbnd. Avg. PF TP Avg 15 223 88 .395 46 37 .804 142 9.5 29 213 14.2 PF TP Avg. 15

GUARDS



DENNIS CAVANAUGH 5-10, 155 Age: 19

Cavanaugh is a typical small man in that he has a big heart, a lot of hustle and good court knowledge . . . good man on the fast break who must improve his offensive range of shooting . . . Cavanaugh was a starter on last year's freshman team as he finished as the Falcons fifth leading scorer with a 9.5 average . . . in 15 games, Cavanaugh came through with 143 points

he connected on .385 of his shots from the field but only Prep High School, Cavanaugh was an All-League selection for two seasons . . . he also landed berths on the All-City and All-State teams . . . lettered for three years as a guard with the Friars . . . also an excellent tennis player . . . Michigan doubles champion . . . will play plenty of tennis for Bowling Green. 1966-67 FRESHMAN RECORD C. ECA FGM Pet FTA FTM Pet Playd Aver PE TP Aver

G FGA FGM Pct. FTA FTM Pct. Rbnd. Avg. PF TP Avg. 43 43 143 9.5 15 130 50 .385 99 .434 42 2.8



6-2, 195 Age: 21

JOHN COMPTON

Junior Cincinnati

Compton is an off and then on type of player who could really help the Falcons this season with his excellent speed . . he is an intelligent boy with good leader-ship potential . . . Compton's shooting needs plenty of work but with his excel-lent size and speed, he could fit in real well in Bowling Green's back court . . . Compton is an either or case . . . you

Sophomore Detroit, Mich.

Sophomore Canton could hear a lot about him later in the season or this could be his last mention all season, it's up to him . . . as a member of his last mention all season, it's up to him . . . as a member of Bowling Green's 1966-67 squad, Compton appeared in 12 games and scored six points . . . he took eight shots from the field and connected on two . . . he got four of those points against Prince-ton in the Quaker City Tournament . . . Compton is a 1964 graduate of Cincinnati's Walnut Hills High School . . . he let-tered for three years with the Eagles as a forward and guard and landed positions on both the All-City football and basketball units . . . he also served as the Eagles captain . . . Compton failed to get in enough action to letter with the 1966-67 Falcons, 1966-67 VAPSTER PECORD

1966-67 VARSITY RECORD

G	FGA	FGM	Pct. 1	FTA	FTM	Pct.	Rbnd.	Avg.	PF	TP	Avg.	
12	8	2	.250	4	2	.500	8	0.7	9	6	0.5	
14	0		A BAR SUT NO.	-								

6-1, 170

Age: 21



AL HAIRSTON

Mt. Clemens, Mich.


Senior

Hairston with a little more improvement on his play-making could be a sleeper as far as greatness is concerned . . . last season, he proved he has all the tools to be a fine guard at Bowling Green as he scored 369 points for a 15.4 average . . . Hairston has good speed and makes him-self respected at both ends of the court ... has the ability to be "Mr. Assist" with ation on his passing

a little more concentration on his passing . . . appeared in 24 games as a starting guard with the 1966-67 Falcons and finished second in the scoring department behind Walt Piatkowski . . he came up with 20 or more points in seven of Bowling Green's 1966-67 encounters ... Hairston had his best game against Find-lay as he drilled home 36 points ... took 374 shots last year and connected on 156 for a .417 percentage ... hit on 57 of 86 attempts from the line while also grabbing off 86 rebounds ... came to Bowling Green last year after graduating from Port Huron Junior College in Michigan . . . in 24 games at Port Huron in 1965-66, Hairston averaged 29.3 points a game as he scored 702 markers . . . this work left him tied for fifth place mone the ton invior college scores in the pation. Hairston among the top junior college scorers in the nation . . . Hairston is a 1964 graduate of Mt. Clemens High School in Michigan . . . at Mt. Clemens, he was an All-State honorable mention guard while he also carned All-League honors.

1966-67 VARSITY RECORD

G FGA FGM Pct. FTA FTM Pct. Rbnd. Avg. 24 374 156 .417 86 57 .663 86 3.6 PF TP Avg. 76 369 15.4 24 374 156 .417



MARK HENNESSEY

Sophomore Troy

Hennessey could be one of the guards of the future at Bowling Green State University . . . he is the tallest guard on the squad and could well be the best de-fensive guard because of his size, speed and agility . . . he was a pleasant surprise on last year's freshman squad and he may surprise Bowling Green's coaching staff surprise Bowling Green's coaching staff again this season if he continues to im-

prove . . . needs to work on the offensive phases of his game . . prove ... needs to work on the offensive phases of his game ... Hennessey finished as the third leading scorer on last season's freshman squad as he totaled 178 points in 15 games for an 11.9 average ... came up with big games against Toledo and Eastern Michigan as he totaled 22 and 21 points respectively in those two encounters ... proved to be an excellent shot with the freshman as he connected on 70 of 150 attempts from the field for a .467 mark ... also put through 38 of 50 attempts from the foul line ... despite playing guard, Hennessey ranked

9

third in rebounding as he averaged 6.4... interesting background at Troy High School . . . he lettered for just one year, his senior campaign, with the Trojans as he was cut as a freshman and sophomore then played reserve ball as a junior . . . honorable mention All-League choice as a senior while playing forward . . . also lettered for two years on the tennis court.

1966-67 FRESHMAN RECORD

 G
 FGA
 FGM Pct. FTA
 FTM
 Pct.
 Rbnd. Avg.
 PF
 TP
 Avg.

 15
 150
 70
 .467
 50
 38
 .760
 96
 6.4
 39
 178
 11.9



SID RODEHEFFER

6-2, 185 Age: 20 Sophomore Bowling Green

So far, Rodeheffer can only be labeled as a Blue Cross and Blue Shield nightmare . . . he missed the entire 1966-67 campaign because of sickness then suffered a severely sprained ankle during the 1967-68 preseason drills that slowed his progress under new coach Bill Fitch . . . if he can stay healthy, he could be a real

help in Bowling Green's backcourt . . . good attitude and a hard worker with fine court speed . . . excellent team player . . . at the current time, he needs to work on his shooting and floor generalship . . . could also use some game experience . . . in 1965-66, Rodeheffer had a fine season with Bowling Green's freshman squad as he averaged 13.5 points a game to finish as the third leading scorer on the squad . . . he scored 229 points on 82 field goals and 65 charity shots . . . his high game of the year was 27 markers against Vern's . . . at Bowling Green High School, Rodeheffer was an honorable mention All-Stater while also landing positions on the All-County and All-League units . . . he lettered for three years with the Bobcats and was the leading scorer in Wood County during his senior year . . . left hander.

1965-66 FRESHMAN RECORD

 G
 FGA
 FGM Pct. FTA
 FTM
 Pct.
 Rbnd. Avg.
 PF
 TP
 Avg.

 17
 210
 82
 .391
 102
 65
 .637
 69
 4.1
 49
 229
 13.5



DICK RUDGERS

6-2, 175 Age: 20 Junior Akron

In Bowling Green's early season drills, Rudgers was a pleasant surprise . . . he has shown marked improvement in all phases of the game . . . hardnosed, unselfish player . . . he is the type of player you don't realize is on the court until you pick up the final stats . . . if he maintains his early season poise, he could give Bowling Green the reliable anchor needed in

ing Green the reliable anchor needed in the Falcons backcourt . . . finished as Bowling Green's sixth leading scorer in 1966-67 as he appeared in 23 games and scored 121 points for a 5.3 average . . . as a sophomore, he took 96 shots from the field and connected on 37 for a .385 mark . . . fine foul shooter as he put through 47 of 65 last season . . . got into double figures five times, hitting a high of 19 against Michigan State in the Quaker City Tournament . . . against Michigan State, Rudgers drilled in four of eight from the field and 11 of 13 from the line . . . he also got 16 against Toledo, 12 against Findlay and 10 against both Marshall and Princeton . . . in high school, Rudgers lettered for three years with the Akron Central Wildcats as a guard . . he landed first string positions on both the All-City and All-District squads while also taking a flock of other honors including All-Ohio . . . very highly regarded guard who averaged 19.5 points a game as a freshman.

1966-67 VARSITY RECORD

 G
 FGA
 FGM Pct. FTA
 FTM
 Pct.
 Rbnd. Avg.
 PF
 TP
 Avg.
 23
 96
 37
 .385
 65
 47
 .723
 49
 2.1
 37
 121
 5.3

FINAL 1966-67 STATISTICS

_AYER G	FGA	FG	PCT	FTA	FT	PCT	RBND	AVG	PF	TP	AVG
t Piatkowski, f 24	488	227	.465	108	80	.741	218	9.1	82	534	22.3
Hairston, g 24	374	156	.417	86	57	.663	86	3.6	76	369	15.4
🖿 Hendrix, g 24	268	108	.403	98	72	.735	108	4.5	50	288	12.0
Dixon, c 21	178	80	.449	82	47	.573	237	11.3	72	207	9.9
Henderson, f 22	117	51	.436	66	51	.773	171	7.8	67	153	7.0
Ik Rudgers, g 23	96	37	.385	65	47	.723	49	2.1	37	121	5.3
-1 Assenheimer,f 20	112	47	.420	33	18	.545	62	3.1	27	112	5.6
∄ Rose, g 13	43	18	.442	12	7	.583	17	1.3	8	43	3.3
Behm, f 14	31	13	.419	10	6	.600	26	1.9	18	32	2.3
m Rinicella, f 17	19	5	.263	3	1	.333	27	1.6	11	11	.07
II Benedict, c 10	9	4	.444	7	2	.286	15	1.5	8	10	1.0
nin Compton, g 12	8	2	.250	4	2	.500	8	0.7	9	6	0.5
mn Heft, c 3	3	1	.333	0	0	.000	3	1.0	3	2	0.7
rk Hoffman, f 6	1	1	1.000	0	0	.000	0	0.0	1	2	0.3
						TEAN	M 150				
TALS 24	1747	750	.429	574	390	.679	1177	49.1	469	1890	78.8
PONENTS 24	1730	737	.426	633	427	.659	1203	50.1	438	1901	79.2

* Returning in 1967-68

1966-67

TOP INDIVIDUAL SCORING PERFORMANCES

Player	Points	Opponent	FG-FT
Al Hairston		Findlay	
Walt Piatkowski		Toledo	
Walt Piatkowski		Michigan	
Rich Hendrix		Ball State	
Walt Piatkowski		Ohio University	
Al Hairston		Northern Illinois	
Walt Piatkowski		Wisconsin	
Walt Piatkowski		Findlay	
Al Hairston		Ball State	
Walt Piatkowski		Wittenberg	10-9
Walt Piatkowski		LaSalle	
Walt Piatkowski		Kent State	
Ted Rose		Loyola	
Al Dixon		Marshall	10-5

2

THE OPPONENTS

IOWA (Dec. 2, away)

Location: Iowa City, Iowa Conference: Big 10 Nickname: Hawkeyes Lettermen Returning: seven Series Record: first meeting Head Coach: Ralph Miller 1966-67 Record: 16-8 Publicity Director: Eric C. Wilson Game Time: 8:30 p.m. EST

Leading Prospects Name	Pos.	Ht.	Class	Point Avg.
Dick Agnew	F	6-51/2	Sr.	1.5
Huston Breedlove	F	6-51/2	Sr.	8.4
Sam Williams	G	6-3	Sr.	22.6
Chad Calabria	G	6-2	So.	20.4
Joe Bergman	С	6-9	So.	14.7

ST. JOSEPH'S (Dec. 9, away)

Location: Philadelphia, Pa. Conference: Middle Atlantic Nickname: Hawks Lettermen Returning: four Series Record: BG 0, SJ 3 Head Coach: Jack McKinney 1966-67 Record: 16-10 Publicity Director: Bill Speers Game Time: 9 p.m. EST

Pos.	Ht.	Class	1966-67 Point Avg.
G	5-11	Sr.	8.7
F	6-3	Sr.	5.3
F	6-5	Jr.	4.2
G	5-11	Sr.	4.0
G	5-11	So.	23.7
F	6-4	So.	21.6
	G F F G G	G 5-11 F 6-3 F 6-5 G 5-11 G 5-11	G 5-11 Sr. F 6-3 Sr. F 6-5 Jr. G 5-11 Sr. G 5-11 So.

BALL STATE (Dec. 12, home)

Location: Muncie, Ind.	Head Coach: Jim Hinga					
Conference: Indiana Collegiate	1966-67 Record: 7-14					
Nickname: Cardinals	Publicity Director:					
Lettermen Returning: seven	Earl Yestingsmeier					
Series Record: BG 2, BS 0	Game Time: 8 p.m. EST					
Leading Prospects Name	Pos.	Ht.	Class	1966-67 Point Avg.		
Terry Stillabower	F	6-3	Sr.	$15.7 \\ 14.8 \\ 10.4$		
Mike Shumaker	G	5-8	Sr.			
John Miller	G	6-0	Sr.			

NIAGARA (Dec. 14, Cleveland Arena)

F

Location: Niagara Falls, N.Y.
Conference: Western New Yor
Little Three
Nickname: Purple Eagles
Lettermen Returning: six
Series Record: BG 2, N 2
I and the Desident

Steve Ricks

Head Coach: Jim Maloney 1966-67 Record: 12-13 Publicity Director: Edward Flynn Game Time: 8 p.m. EST

Ir.

8.0

6-5

Leading Prospects Name	Pos.	Ht.	Class	1966-67 Point Avg.
Mike Brown	G	5-11	So.	15.3
Calvin Murphy	G	5-11	So.	48.9
Manny Leaks	С	6-8	Sr.	16.5
Steve Schafer	C-F	6-5	So.	17.1
Joe Russell	G	6-1	Jr.	10.8

NORTHERN ILLINOIS (Dec. 16, home)

Location: DeKalb, Ill. Conference: None Nickname: Huskies Lettermen Returning: seven Series Record: BG 2, NIU 1

Head Coach: Tom Jorgensen 1966-67 Record: 8-12 Publicity Director: Bud Nangle Game Time: 8 p.m. EST

Leading Prospects Name	Pos.	Ht.	Class	1966-67 Point Avg.
Tom Miller	F	6-5	Sr.	12.0
Darryl Day	F	6-4	Sr.	10.1
Aubrey Hawkins	F	6-2	Sr.	10.2
Jim Smith	С	6-7	Jr.	Transfer
Nate Mason	G	6-0	Jr. Jr.	Transfer

SYRACUSE (Dec. 22, away)

Location: Syracuse, N.Y. Conference: None Nickname: Orangemen Lettermen Returning: eight Series Record: BG 1, SU 3

Head Coach: Fred Lewis 1966-67 Record: 20-6 Publicity Director: Larry Kimball Game Time: 8:30 p.m. EST

Leading Prospects Name	Pos.	Ht.	Class	1966-67 Point Avg.
Ernie Austin	G	6-1	So.	30.0
Richie Cornwall	G	5-11	Sr.	14.7
Vaughn Harper	F	6-4	Sr.	16.3
George Hicker	F	6-3	Sr.	18.6
Wayne Ward	С	6-7	So.	19.8

TOLEDO (Jan. 3, away - Feb. 14, home)

Location: Toledo, Ohio Conference: Mid-American Nickname: Rockets Lettermen Returning: seven Series Record: BG 38, TU 34

I

Head Coach: Bobby Nichols 1966-67 Record: 22-3 Publicity Director: Max Gerber Game Time: 7:30 p.m. EST

Steve Mix C-F 6-6 Jr. 23.0 Willie Babione G 6-1 Sr. 14.2	-67 Avg.
Willie Pabiene C 61 Sr 140	
Winic babione G 0-1 SI. 14.	
John Brisker F 6-4 Jr. 14.0	
Bob Miller F-C 6-4 Jr. 10.6	
John Rudley G 5-9 Jr. 7.4	
Doug Hess C 7-0 So. 21.0	
Mike Murnen G 6-2 So. 16.4	

Location: Huntington, W. Va. Conference: Mid-American Nickname: Thundering Herd Lettermen Returning: ten Series Record: BG 15, MU 13

MARSHALL (Jan. 6, home — Feb. 3, away)

Head Coach: Ellis Johnson 1966-67 Record: 20-8 **Publicity Director:** Bob Campbell Game Time: 8 p.m. EST there 1:45 p.m. EST here

Leading Prospects Name	Pos.	Ht.	Class	1966-67 Point Avg.
Bob Allen	С	6-9	Sr.	8.3
Jim Davidson	G	6-3	Jr.	17.1
Dan D'Antoni	G	5-11	Ĭr.	11.8
Bob Redd	F	6-3	Sr.	17.0
George Stone	F	6-7	Sr.	24.4

MIAMI (Jan. 13, home — Jan. 27, away)

Location: Oxford, Ohio
Conference: Mid-American
Nickname: Redskins
Lettermen Returning: ten
Series Record: BG 13, MU 21

Leading Prospects Name

> Fred Foster Phil Snow Terry Martin Glen Pryor

Head Coach: Taylor Locke 1966-67 Record: 14-10 Publicity Director: Dave Young Game Time 8 p.m. EST here 1:45 p.m. EST there

Pos.	Ht.	Class	1966-67 Point Avg.
F	6-4	Sr.	21.3
G	5-7	Sr.	9.9
С	6-7	So.	15.3
F	6-5	So.	11.1

KENT STATE (Jan. 16, home - Feb. 21, away)

Location: Kent, Ohio Conference: Mid-American Nickname: Golden Flashes Lettermen Returning: four Series Record: BG 33, KS 20 Head Coach: Frank Truitt 1966-67 Record: 5-18 **Publicity Director:** Paul Schlemmer

Game Time: 8 p.m. EST

Leading Prospects Name	Pos.	Ht.	Class	1966-67 Point Avg.
Ty Fleming	G-F	6-2	Jr.	4.5
Fred Brown	G	6-0	Jr.	6.3
Doug Grayson	C-F	6-5	Jr.	15.5
Larry Horner	G-F	6-1	Sr.	9.6
Bruce Burden	G	6-0	So.	19.3
Tom Lagodich	F	6-7	So.	14.5

WESTERN MICHIGAN

(Jan. 20, home — Feb. 17, away)

Location: Kalamazo	o, Mich.
Conference: Mid-An	merican
Nickname: Broncos	
Lettermen Returnin	ng: twelve
Series Record: BG 2	3. WMU 9

Leading Prospects

Head Coach: Sonny Means 1966-67 Record: 10-14 **Publicity Director:** Hal Bateman Game Time: 8 p.m. EST here 1:45 p.m. EST there

1966-67

Name	Pos.	Ht.	Class	Point Avg.
Boice Bowman	G	5-10	Sr.	1.9
Gene Ford	F	6-5	Jr.	13.9
Clarence Harville	С	6-4	Šr.	13.0
Ron Kidney	G	6-1	Sr.	11.6
Reggie Lacefield	F	6-4	Sr.	17.1

OHIO UNIVERSITY (Feb. 7, away - Feb. 24, home)

Location: Athens, Ohio Conference: Mid-American Nickname: Bobcats Lettermen Returning: seven Series Record: BG 22, OU 18

> Leading Prospects Name Gerald McKee Fred Cluff Larry Coon John Canine Bill Szabo

Head Coach: Jim Snyder 1966-67 Record: 8-15 **Publicity Director:** Frank Morgan Game Time: 8 p.m. EST

Pos.	Ht.	Class	1966-67 Point Avg.
G-F	6-3	Ir.	17.7
F-C	6-8	Sr.	11.8
F	6-5	Jr.	3.5
G	6-2	So.	25.8
F	6-5	So.	18.2

AKRON (Feb. 10, home)

Location: Akron, Ohio	Head Coach: Tony Laterza				
Conference: None	1966-67 Record: 20-5				
Nickname: Zips	Publicity Director:				
Lettermen Returning: five	Ken MacDonald				
Series Record: BG 0, A 3	Game Time: 8 p.m. EST				
Leading Prospects Name	Pos.	Ht.	Class	1966-67 Point Avg.	
Bob Smith	G	5-9	Sr.	$13.6 \\ 1.9$	
Roy Crite	F-C	6-3	Sr.		
Doug Turman	F	6-4	So.	2.1	
Pete Burg	G	6-2	Sr.	2.1	
0					

LOYOLA (Feb. 19, away)

Location: Chicago, Ill. Conference: None Nickname: Ramblers Lettermen Returning: eight Series Record: BG 17, LU 14

(1)

Bob Mattingly

George Poulos

Head Coach: George Ireland 1966-67 Record: 14-9 Publicity Director: Jerry Lyne Game Time: 9 p.m. EST

Leading Prospects Name	Pos.	Ht.	Class	1966-67 Point Avg.
Jim Tillman	С	6-5	Sr.	24.7
Corky Bell	F	6-3	Sr.	16.2
Doug Wardlaw	G	5-11	Sr.	13.2
Alan Miller	G	6-2	Sr.	12.7
Bill Baumgartner	G	6-2	Jr.	9.4
Walter Robertson	G	5-10	So.	25.9

VIRGINIA TECH (Feb. 28, away)

Location: Blacksburg, Va.	Head Coach: Howard Shannon
Conference: None	1966-67 Record: 20-7
Nickname: Gobblers	Publicity Director:
Lettermen Returning: seven	Wendell Weisend
Series Record: first meeting	Game Time: 8 p.m. EST

Leading Prospects Name	Pos.	Ht.	Class	1966-67 Point Avg.
Ted Ware	F-C	6-5	Sr.	12.6
Glen Combs	G	6-2	Sr.	21.3
Ken Talley	C-F	6-6	Jr.	10.8
Chris Ellis	G	6-4	Jr.	9.2
Wayne Mallard	G-F	6-4	Šr.	3.7

DePAUL (Mar. 2, home)

Location: Chicago, Ill. Conference: None Nickname: Blue Demons	1966	d Coach 6-67 Reco licity Di	ord: 17-8	ond Meyer
Lettermen Returning: eigh Series Record: BG 7, DePa	it Jo	hn McC te Time:	ann	EST
Leading Prospects Name	Pos.	Ht.		1966-67 Point Avg.
Bob Zoretich Rich Shealey	C F	6-7 6-4	Sr. Sr.	12.4 10.0
Al Zetzsche	G	6-4	Jr.	7.4

G

G

6-4

5-9

Sr.

Sr.

6.7

3.2

OPPONENTS SCHEDULES

MinnesotaJ20 Mich. StateJ23
IllinoisF 3 Purdue •F 7
MichiganF10
Wisconsin •F17 PurdueF20
Indiana
Illinois • M 2 Minnesota M 4
Michigan M 9 Nickname: Hawkeyes

AD: Forest Evashevski SID: Eric Wilson

	Philadelphia, Pa.
Jack McKinney 2 yrs. W-36, L-16	Boston ColJ20 Temple †J27
AlbrightD 2	BellarmineF 1
Georgetown \blacklozenge D 6	DaytonF 3
Bowling Green • .D 9	St. Francis (Pa.) .F 7
Providence D13	Seton HallF10
Hofstra 🌢 D15	Davidson \blacklozenge F14
American UD18	Villanova † F17
Penn	Fairfield ‡F21
Gator Bowl D27-28	Rider
Brigham Young 🔶 J 1	Wake Forest F28
La Salle †J 6	MAC tr. * M1-2
Xavier \blacklozenge J 9	† Palestra, Phila.
Mt. St. Mary's J13	1 New Haven Arena
St. John's	
Colors: Crimson and Gray.	

AD: Jack McKinney SID: Bill Speers

	Muncie, Ind.
Jim Hinga	ValparaisoJ13
13 yrs. W-144,L-157	St. Joseph'sJ17
Miami (0.) D 2	Evansville 🔶 J20
Central Mich. \blacklozenge D 5	MichiganJ22
Northern Ill D 9	Indiana St. \blacklozenge J27
Bowling Green D12	Eastern Ill
Western Mich D16	St. Joseph's I. F 3
Hanover	DePauwF 7
Eastern Ky	Butler
Butler •J 3	Valparaiso 🔶 F14
DePauw •J 6	Kent St F17
Indiana StJ10	Evansville
Colors: Cardinal and Whit	e. Nickname: Cardinals

AD: Robert Primmer SID: Earl Yestingsmeier

	Niagara Falls, N.Y.
James Maloney 2 yrs. W-23, L-26	Providence
LIU D 2	SyracuseJ31 St. John's \blacklozenge F 3
Villa Madonna 🌢 D 6	St. Francis (NY) † F10
Iona † D 9	VillanovaF15
Bowling Green ‡ D14	St. Peter'sF17
La Salle §D16 Motor City tr.* D29-30	Buffalo \blacklozenge F21 St. Bonventure † .F25
Buffalo StJ 3	Syracuse
St. Bonaventure J 6	Canisius † M 5
Villanova •J 8	† Mem. Aud., Buffalo
Canisius †J13 DePaul ♦J16	‡ Cleveland Arena, O. § Palestra, Phila.
Fairfield # J26	#N.Haven Arena, Conn.
Colors: Purple, White. N	ickname: Purple Eagles
AD: John J. Gallagher S	ID: Edward T. Flynn

Tom Jorgensen 1 yr. W-8, L-12	Fla. Southern J24 DePaul J27
Indiana D 2	Western Mich J30
Augustana (SD) D 4	Oshkosh StF 1
LaCrosse \blacklozenge D 8	BradleyF 3
Ball State 4 D 9	Indiana StF 7
Iowa State D12	Wash. (Mo.) F10
Bowling Green D16	Ohio U
San Diego St D21	MarshallF17
MichiganD30	Kent State
Northern Ariz. 4 .J 6	NE Missouri 🌢 F26
Western Mich J 8	Buffalo † M 2
Xavier	† Mem. Aud., Buffalo
StetsonJ22	C. Servery Servers Soundation

Colors: Cardinal and Black. Nickname: Huskles AD: George G. Evans SID: Bud Nangle

OPPONENTS SCHEDULES

SYRACUSE UNIVERSITY	Syracuse, N.Y.
Fred Lewis	ConnecticutJ27
11 yrs. W-190, L-83	Niagara 🌢J31
Geo. Washington D 2	ArmyF 3
CornellD 6	Penn State F 7
Buffalo 🔶 D 9	Holy Cross F10
Georgetown D12	Cornell •
Penn State D15	West Virginia F17
Bowling Green D22	PittsburghF19
Holiday Fest.* D26-30	Colgate
St. John'sJ 4	Boston ColF24
Navy	NiagaraF28
Canisius 🔶J 9	Colgate M 2
LaSalle †J13	† Palestra, Phila.
a.t. Automa Milahuama	· Orenacimen

Color: Orange. Nickname: Orangemen AD: James H. Decker SID: Larry Kimball

TOLEDO, U. OF	
Robert J. Nichols 2 yrs. W-36, L-13	Ohio U
Hillsdale 🔶 D 2	Kent StateJ31
St. Bonaventure 🔶 D 9	Virginia Tech F 3
Baldwin-Wall. D12	Western Mich. • F 7
Butler D16	MarshallF10
Tenn. Tech D18	Bowling Green F14
Seattle	East Carolina 🔶 F17
Morris Harvey . D28	Western Mich F2-1
MarshallD30	Miami (0.) 🔶 F24
Bowling Green 4 .J 3	VillanovaF27
Miami (0.)J 6	Ohio U M 2
Kent State 🔶 J 9	and the second se
Colors: Blue and Gold. ?	Vickname: Rockets

AD: Frank Lauterbur SID: Max E. Gerber

MARSHALL UNIV	Huntington, W. Va.
Ellis Johnson 19 yrs. W-211, L-210	Eastern KyJ20 Ohio UJ24
Morris Harvey .D 2	Western Mich J27
Morehead St D 5	Houston †F 1
Eastern KyD13	Bowling Green .F 3
Kent St. • D16	Miami (0.)F 7
Marshall Inv.* D20-21	Toledo •F10
Morehead St D27	Toledo •F10 Loyola (Ill.)F13
Toledo	Northern Ill
Miami (0.)J 3	Western Mich F24
Bowling Green J 6	Old Dominion 4 .F27
Morris Harvey J10	Kent St M 2
Ohio U. 🔶J13	† Mad. Sq. Gdn., N.Y.
Colors: Green & White. N	ickname: Thundering Herd
AD: Edgar G. Barrett	SID: Bob Campbell

MIAMI UNIVERSITY	Oxford, Ohio
Taylor Locke 3 yrs. W-54, L-25	Bowling Green \blacklozenge .J27 PittsburghJ30
Ball State D 2 Dayton	Ohio U. \blacklozenge F 3 Marshall \blacklozenge F 7
Cincinnati † D 8 Charlotte Inv.* D18-19	Western Mich F10 Kent St F14
Purdue	0hio U
Toledo •J 6 Bowling GreenJ13	Toledo
Xavier	Dayton 🌢 M 2 † Cincinnati Gardens
Colors: Red and White. AD: Richard G. Shrider	Nickname: Redskins SID: Dave Young

KENT STATE U	Kent, Ohio
Frank Truitt	Miami (0.) •J20
2 yrs. W-11, L-38	Tulane •J25
UC Davis • D 2	Ohio U. •J27
North Carolina D 6	Toledo •J31
Indiana St D 9	Western Mich F 3
Marshall	Pittsburgh F 6
Duquesne † D19 San Fran. St. ♦ D21	Ohio U
Akron	Ball State
Penn StateJ 6	Northern Ill. (F24
ToledoJ 9	Marshall (Marshall Marshall M
Western Mich. J13 Bowling Green J16	
Colors: Blue and Gold. M	Nickname: Golden Flashes
AD: Carl E. Erickson SI	D: Paul P. Schlemmer

17

WESTERN MICH. U	Miami (0.)
Clarence Means 2 yrs. W-14, L-32	Miami (0.)J24 MarshallJ27
Central Mich. .D 2 Illinois St D 9	Northern IllJ30 Kent StateF 3
Mich. StateD12 Ball StateD16	Toledo
Ark. St. Inv. * D27-28 Loyola (Ill.) •J 3	Detroit
Ohio UJ 6 Northern Ill. ♦J 8	Toledo •F21 Marshall •F24
Nent St	Marquette • M 2
Colors: Brown and Gold.	Nickname: Broncos
Jim Snyder	Western MichJ17 ToledoJ20
18 yrs. W-246, L-176 Northwestern •D 2	ToledoJ20 Marshall •J24
Otterbein •D 5 IndianaD 9	Kent State
Purdue	Bowling Green \blacklozenge .F 7
Idaho	Northern Ill
Virginia Tech .J 2 Western Mich. J 6	Western Mich.
18 yrs. W-246, L-176 Northwestern	Nicknama: Roberts
AD: Bill Rohr SID: Fra	ink Morgan
AKRON, U. OF	Akron, Ohio Muskingum J20 Mt. Union J24 Hiram J27 Hofstra F 2 Eastern Mich. F 3 Baldwin-Wall. F 6 Otterbein Mich. F10 Ky. Wesleyan. F17 Eastern Mich. F20 Cleveland St. F23 No. Caro. A&T F F24 Youngstown F27 Gannon M 2 Wickname: Zips HD: Kenneth MacDonald
8 yrs. W-164, L-47	Muskingum
Central ConnD 7	Hiram
Ky. Wesleyan .D14 San Fran St D19	Baldwin-Wall F 6 Otterbein
Kent State D23 Cleveland St.tr. *D29-30	Ky. WesleyanF17 Eastern MichF20
Ohio WesleyanJ 6 Bellarmine •J 8	Cleveland St F23 No. Caro. A&T F24
GannonJ11 WittenbergJ13	YoungstownF27 Gannon M 2
Colors: Blue and Gold. 1	Nickname: Zips
AD: Kenneth Cochrane	SID: Kenneth MacDonald
George M. Ireland	Marouette †J26
16 yrs. W-241, L-152 Augustana (SD) ♦ D 1	Brigham Young † .J27 Ohio U. •J30
Eastern Mich D 6 Kansas † D 9	Marquette F 7 New Mexico St. † F10
St. John's (Minn) ♦ D11 Cable Car cl. * D15-16	Marshall •F13 Wichita St. †F17
Georgia Tech †	Bowling Green • .F19 Dayton F21 Wishita St F26
Western Mich J 3 Wash. (Mo.) A J 6	Western Mich. F28
Iowa	Chicago, III. Marquette \uparrow J26 Brigham Young \uparrow .J27 Ohio U. \blacklozenge J30 Marquette F 7 New Mexico St. \uparrow F10 Marshall \blacklozenge F13 Wichita St. \uparrow F13 Wichita St F26 Western Mich. \blacklozenge F28 \uparrow Chicago Stadium F10 Michame: Ramblers
AD: George M. Ireland	SID: Jerry P. Lyne
VIRGINIA TECH. Howie Shannon 3 yrs. W-52, L-22 Duke †D 1 North CarolinaD 2 AlabamaD 4 Wake Forcet D 6	Blacksburg, Va.
3 yrs. W-52, L-22	Davidson §J31 Taledo
North Carolina D 2 Alabama D 4	North Carolina
VaVPI Inv. * D16-18	Wm. & Mary #F17 Phillips 66ers F24
	Bowling Green • F28 Houston M 2
All-college ii. $D_2/-30$ Ohio U J 2 Virginia J 6 Wm. & Mary \blacklozenge J 8 Richmond J11 Loyola (Md.) \blacklozenge J13 Eastern Ky. \blacklozenge 117 Villanova \ddagger J20	North Carolina ◆ .F10 Richmond ◆F15 Wm. & Mary #F17 Phillips 66ers ◆ F24 Bowling Green ◆ F28 Houston
Loyola (Md.)	\$ Charlotte, N.C. # Ft. Eustis, Va.
Villanova ‡J20 Colors: Orange and Marcon	# * * * * ****************************
AD: Frank Moseley SID:	Wendell Weisend
De PAUL UNIVERSITY. Raymond J. Meyer	DaytonJ20
25 yrs. W-405, L-209	Ill. Wesleyan J24
Augustana (III.) ♦ D 2 Cent. Mo. St. ♦ .D 4 St. John's (Minn) ♦ D 8	Indiana
Iowa State ♦D20 Loyola (Cal.) ♦D22 Tenn. Tech ♦D27 Rellarmine	Marquette •F 3 Notre DameF 6
Tenn. Tech D27 Bellarmine D30	Notre Dame F 6 Villanova F10 Providence F12
Bellarmine	Duduesne
	Detect
Notie Dame w	Dayton •
Niagara	Bowling Green M 2

1967-68 FRESHMAN SCHEDULE

Dec. 5	at Ohio University
Dec. 12	PORT HURON
Dec. 16	ALUMNI
Jan. 3	at Toledo
Jan. 6	FRANKLIN
Jan. 13	OHIO STATE
Jan. 16	KENT STATE
Jan. 20	WESTERN MICHIGAN
Feb. 14	TOLEDO
Feb. 17	at Western Michigan
Feb. 21	at Kent State
Feb. 24	EASTERN MICHIGAN
Feb. 29	at Detroit
March 2	FINDLAY

FRESHMAN ROSTER

7

Pos.	Ht.	Hometown
G	6-2	Shelby, Mich.
F	6-4	Troy
C	6-7	Detroit, Mich.
G	6-1	Defiance
F	6-2	Tiffin
F	6-2	Bellefontaine
F	6-4	Worthington
F	6-5	Detroit, Mich.
G	5-11	Columbus
G	6-2	Bay Village
G	6-1	Cincinnati
G	6-1	Toledo
G	5-10	Canton
F	6-2	Akron
G	6-2	Inkster, Mich.
C	6-4	Ashland
	G F C G F F F G G G G G G F G	$\begin{array}{cccccccccccccccccccccccccccccccccccc$

THE COACHES HEAD COACH WILLIAM FITCH



William Fitch, a highly successful head coach at the University of North Dakota for the past five years, was named as Bowling Green State University's new head basketball coach before the 1967-68 campaign got underway.

Discussing Fitch's appointment, Bowling Green's Athletic Director, Doyt L. Perry, said, "In Fitch, we feel we have one of the outstanding young coaches in America. We feel fortunate that he has accepted this position."

Fitch, who is one of the youngest coaches in the major college ranks at 34 years old, is Bowling Green State University's ninth head coach in the Falcons 52-year basketball history.

During the past five seasons at North Dakota University, Fitch led the Sioux to a 94-45 record and won three straight North Central Conference championships. During the past three seasons, the Sioux have recorded a 68-15 mark.

Fitch came to North Dakota in 1962-63 and promptly gave the University its first winning team in 10 years as the Sioux finished with a 14-13 record.

North Dakota came up with a 10-16 record in 1963-64 before finishing with 26-5, 24-5, and 18-5 marks in the next three seasons. In 1964-65, the Sioux won the North Central Conference crown and became only the second squad in the league's history to compile an undefeated year.

During the 1965-66 year, North Dakota again captured the conference title and finished fourth in the NCAA's College Division national tournament. That season, the Sioux were ranked second in the final United Press International poll and third in the final Associated Press poll.

This past year, North Dakota clinched its third consecutive conference crown as the Sioux brought their three-year record in the league up a fine 37-3 total. This season, the Sioux marked up one of their victories by scoring a 93-92 win over Loyola of Chicago.

Before coming to North Dakota, Fitch was the head basketball and baseball coach at Coe College. In four years at the Cedar Rapids, Iowa school, Fitch led the Kohawks to a 48-39 record.

Fitch received his BA degree in physical education from Coe in 1954. While at Coe, Fitch lettered for three years in both basketball and baseball and captained the conference championship squads in both sports during the 1953-54 year.

In 1959, Fitch then received his Masters Degree in education from Creighton University.

Fitch is married and has three daughters, Tammy, Lisa, and Marcy Ann.

THE ASSISTANT COACHES

ROBERT CONIBEAR

After leading Bowling Green State University's freshman teams to a 22-13 record in two seasons, Conibear stepped up to the varsity squad last year as an assistant coach.

This season, under new coach Bill Fitch, he will continue in the same capacity.

For seven years, Conibear served as head basketball coach at Detroit's Northeastern High School where he won three league and two metropolitan championships. In seven years of coaching, his record was 99-19 before coming to BG.

Conibcar, who received both his bachelor's and master's de-

grees from Wayne State University, carned four varsity letters in basketball and two in track during his collegiate career. After graduation, he played for an AAU basketball team, composed of outstanding players from Wayne State, University of Detroit and the University of Michigan. This team twice won the state championship and progressed to the finals for the regional title.

Conibear, after graduating from Southeastern High School, was drafted into the Armed Services and spent one and one-half years in the United States Army Mountain and Ski Infantry. While working in Detroit's elementary schools, Conibear received his Master's degree in Health and Physical Education.

At Northeastern High, Conibear also was track, cross country and swimming coach. During the summer months, he served as assistant camp director at Al-gon-quian, Michigan's finest and largest boys' camp.

Conibear is married and has a daughter, Connie, and a son, Michael.



JIM LESSIG

Jim Lessig, the newest addition to Bowling Green State University's basketball staff, will serve as the Falcons' freshman coach during the 1967-68 season.

In his first year as Bowling Green's freshman coach, Lessig posted a 9-7 record in 1966-67.

Lessig, who also is the university's Di-rector of Athletic Promotions, moved into the college coaching field with six years of experience in the high school and military service ranks.

He served as an assistant high school coach at Glenwood High School for three years and was head coach at Marlington High School for one season. During this


stretch, Lessig's squads posted a 74-27 mark. Lessig, a native of Canton and a graduate of Canton Lincoln, lettered in both football and basketball in high school, then played freshman basketball at Bowling Green. When he gradu-ated from Bowling Green, he was awarded the Distinguished Service Award and the ROTC Distinguished Military Student Award.

After graduation, Lessig served for two years in the United States Air Force at Kirtland Air Base, in New Mexico, where he coached basketball.

A 1957 Bowling Green State University graduate, Lessig held the position of Assistant Director of Development at BG for one year. Previously, he was the University's Coordinator of Space Assignments.

Lessig is married and has a daughter, Andrea, and a son, Thomas.





PERSONNEL DATA

Returning Lettermen (6) Carl Assenheimer Al Dixon Al Hairston Joe Henderson Walt Piatkowski Dick Rudgers Other Returnees (3) John Compton John Heft Mark Hoffman Sophomores (5) Dennis Cavanaugh Mark Hennessey Wayne Kroll Sid Rodeheffer Adrian Zuber

1966-67 SCORING AVERAGES

Walt Piatkowski, 22.3 Al Hairston, 15.4 Adrian Zuber, 14.3 Wayne Kroll, 14.2 Mark Hennessey, 11.9 Al Dixon, 9.9 Dennis Cavanaugh, 9.5 Joe Henderson, 7.0 Carl Assenheimer, 5.6 Dick Rudgers, 5.3 John Heft, 0.7 John Compton, 0.5 Mark Hoffman, 0.3 Sid Rodeheffer didn't play in 1966-67

PLAYERS BY HEIGHTS

Al Dixon, 6-9 Walt Piatkowski, 6-8 John Heft, 6-7 Joe Henderson, 6-5 Carl Assenheimer, 6-4 Mark Hoffman, 6-4 Wayne Kroll, 6-4 Adrian Zuber, 6-4 John Compton, 6-2 Mark Hennessey, 6-2 Sid Rodeheffer, 6-2 Dick Rudgers, 6-2 Al Hairston, 6-1 Dennis Cavanaugh, 5-10

SQUAD BREAKDOWN

Five Seniors Three Juniors Six Sophomores Eleven Ohio Residents Three Michigan Residents

23

BOWLING GREEN STATE UNIV

No.	Name	Po	Ht.
34	*Carl Assenheimer		6-4
43	Dennis Cavanaugh		5-10
45	John Compton		6-2)
15	*Al Dixon		6-9
25	*Al Hairston		6-1
44	John Heft		6-7
32	*Joe Henderson		6-5
22	Mark Hennessey		6-2
54	Mark Hoffman		6-4
53	Wayne Kroll	F-G	6-4
35	*Walt Piatkowski	F G	6-8
21	Sid Rodeheffer		6-2
52	*Dick Rudgers		6-2
30	Adrian Zuber	F	6-4
	*denotes lettermen		

NUMERICAL ROSTER

No.	Name	Tos.	Ht.
15	Al Dixon	С	6-9
21	Sid Rodeheffer	G	6-2
22	Mark Hennessey	G	6-2
25	Al Hairston	G	6-1
30	Adrian Zuber	F	6-4
32	Joe Henderson	F	6-5
34	Carl Assenheimer	F	6-4
35	Walt Piatkowski	F-C	6-8
43	Dennis Cavanaugh	G	5-10
44	John Heft	С	6-7
45	John Compton	G	6-2
52	Dick Rudgers	G	6-2
53	Wayne Kroll	F-C	6-4
54	Mark Hoffman	*	6-4

RSIT 'S 1967-1968 ROSTER

Wt.	Class	Age	Hometown (High School)
210	Sr.	21	Tiffin (Columbian)
155	So.	19	Gross Pointe, Michigan
195	Jr.	21	Cincinnati (Walnut Hills)
220	Sr.	21	Toledo (Scott)
170	Sr.	21	Mt. Clemens, Michigan
200	Jr.	21	Columbus (Whetstone)
200	Sr.	24	Detroit, Michigan
165	So.	19	Troy
190	Jr.	20	Bellevue
180	So.	19	Canton (Perry)
220	Sr.	22	Toledo (Woodward)
185	So.	20	Bowling Green
175	Jr.	20	Akron (Central)
180	So.	19	Lima (Shawnee)

DEPTH CHART

FORWARDS

Ne	Class	Ht.	Wt.
1. Wale Piatkowski	Sr.	6-8	220
2. Joe Tenderson	Sr.	6-5	200
3. Carl Assenheimer	Sr.	6-4	210
4. Mark Hoffman	Jr.	6-4	190
5. Adrian Zuber		6-4	180

CENTERS

1. Al Dixon	Sr.	6-9	220
2. John Heft	Jr.	6-7	200
3. Walt Piatkowski	Sr.	6-8	220
4. Wayne Kroll	So.	6-4	180

GUARDS

1. Al Hairston	Sr.	6-1	170
2. Dick Rudgers	Jr.	6-2	175
3. John Compton	Jr.	6-2	195
4. Dennis Cavanaugh	50.	5-10	155
5. Sid RodehefferS	so.	6-2	185
6. Mark Hennessey	5o.	6-2	165

52 YEARS OF BG BASKETBALL

	52	YEARS	OF B	G BASKETBALI	L
Years	G	W	L	Coach	Career Totals
1915-16	11	- 3	8	F. G. Beyerman	
1916-17	8	2	6	F. G. Beyerman	
1917-18	10	6	4	F. G. Beyerman	
1918-19	7	2	5	F. G. Beyerman	
1919-20	13	4	9	F. G. Beyerman	
1920-21	14	7	7	F. G Beyerman	24-39
1921-22	14	4	10	E. C. Kreiger	4-10
1922-23	13	9	4	A. Snyder	9-4
1923-24	18	3	15	R. McCandless	3-15
1924-25	14	9	5	W. Steller	9-5
1925-26	13	10	3	P. E. Landis	
1926-27	19	12	7	P. E. Landis	
1927-28	16	9	7	P. E. Landis	
1928-29	17	6	11	P. E. Landis	
1929-30	16	5	11	P. E. Landis	
1930-31	15	10	5	P. E. Landis	
1931-32	18	6	12	P. E. Landis	
1932-33	14	9	5	P. E. Landis	
1933-34	15	10	5	P. E. Landis	
1934-35	15	6	9	P. E. Landis	
1935-36	15	7	8	P. E. Landis	
1936-37	15	4	11	P. E. Landis	
1937-38	20	16	4	P. E. Landis	
1938-39	19	12	7	P. E. Landis	
1939-40	21	16	5	P. E. Landis	
1940-41	21	10	11	P. E. Landis	
1941-42	20	8	12	P. E. Landis	156-133
1942-43	23	18	5	H. Anderson	
1943-44	26	22	4	H. Anderson	
1944-45	28	24	4	H. Anderson	
1945-46	32	27	5	H. Anderson	
1946-47	35	28	7	H. Anderson	
1947-48	33	27	6	H. Anderson	
1948-49	31	24	7	H. Anderson	
1949-50	30	19	11	H. Anderson	
1950-51	27	15	12	H. Anderson	5-8
				and G. Muellich	J J- 0
1951-52	27	17	10	H. Anderson	
1952-53	27	12	15	H. Anderson	
1953-54	24	17	7	H. Anderson	
1954-55	22	6	16	H. Anderson	
1955-56	23	4	19	H. Anderson	
1956-57	23	14	9	H. Anderson	
1957-58	23	15	8	H. Anderson	
1958-59	26	18	8	H. Anderson	
1959-60	24		14	H. Anderson	
1960-61	24	10	14	H. Anderson	
1961-62	25	21	4	H. Anderson	900 105
1962-63	27	19	8	H. Anderson	362-185
1963-64	23	14	9	W. Scholler	
1964-65	24	9	15	W. Scholler	
1965-66	24	9	15	W. Scholler	43-52
1966-67	24	11	13	W. Scholler	40-04
	1066	615	451	.577	

26

BG TEAM RECORDS

MAC

114 vs. Marshall at BG, 2-25-63

114 vs. Marshall at BG, 2-22-65

207 vs. Marshall at BG (114-93) 2-22-65

104 vs. Marshall at BG, 2-6-54

50 vs. Marshall at BG, 2-22-65

51 vs. Miami at BG, 2-19-54

34 vs. Miami at BG, 2-19-54 34 vs. Kent at BG, 12-17-56

38 vs. Toledo at BG, 2-20-52

MAC

.768

288

21

11 1961-62 1086 1953-54 83.5 1953-54 1044 1954-55 394 1953-54 .464 1963-64 438 1953-54 298 1953-54

1963-64

1965-66

1953-54

GAME

Most Points

Most Points (Both Teams)

Most FGA

Most FGM

Most FTA

Most FTM

Most PF

SEASON

All Games

114 vs. Marshall at BG, 2-25-63

114 vs. Marshall at BG, 2-22-65

207 vs. Marshall at BG (114-93) 2-22-65

104 vs. Marshall at BG, 2-6-54

50 vs. Marshall at BG 2-22-65

60 vs. West Ky. at BG, 2-23-53

40 vs. West Ky. at BG, 2-23-53

38 vs. Toledo at BG, 2-20-52

4.12

	A	ll Games
Most Wins	28	1946-47
Most Points	2327	1947-48
Highest Point Avg. Per Game	84.0	1963-64
Most FG Att.	2639	1947-48
Most FG Made	918	1947-48
Highest FG Pct.	.463	1963-64
Most FTA	966	1952-53
Most FT	598	1952-53
Highest FT Pct.	.753	1963-64
Most Per. Fouls	687	1946-47
Most Disqualif.	45	1951-52

BG'S INDIVIDUAL RECORDS

GAME Most Points

ALL GAMES

52 James Darrow vs. Toledo at BG, 1-13-60 (OT)

52 James Darrow vs. Toledo at BG, 1-13-60 (OT)

at BG, 2-15-64.

52 James Darrow vs. Marshall at BG, 2-27-60.

41 Howard Komives vs. Niagara

Most FG Attempted

36 James Gerber vs. Marshall at MU, 1-23-54.

Most FG Made

- 22 James Darrow vs. Marshall at BG, 2-27-60.
- 22 James Darrow vs. Marshall at BG, 2-27-60.
- 22 James Darrow vs. Hillsdale at BG, 12-1-59.

Highest FG Pct.

.800 (8 of 10) Tom Baker vs. Toledo at BG, 1-8-64. .818 (9 of 11) Tom Baker vs. Canisius at BG, 2-26-64

Most FT Attempted

22 Howard Komives vs. Marshall 22 Howard Komives vs. Marshall at MU, 3-7-64. at MU, 3-7-64.

Most FT Made

21 Howard Komives vs. Marshall 21 Howard Komives vs. Marshall at MU, 3-7-64. at MU, 3-7-64.

Most Rebounds

28 Nate Thurmond vs. Miami at BG, 2-4-61
31 Nate Thurmond vs. Miss. St. at BG, 3-16-63.
31 Al Dixon vs. Northern

Illinois at BG 1-20-66.

SEASON

ALL GAMES

Most Points Howard Komives 1963-64 844 Howard Komives 1963-64 427 Most FG Attempted 344 Howard Komives 1963-64 672 Howard Komives 1963-64 Most FG Made 292 Howard Komives 1963-64 1959-60 149**Jim Darrow** Highest FG Pct. .549 Tom Baker 1963-64 .597 Tom Baker 1963-64 Most FT Attempted 303 Howard Komives 1963-64 Howard Komives 1963-64 167 Most FT Made 260 Howard Komives 1963-64 143 Howard Komives 1963-64 Highest FT Pct. .859 Howard Komives 1961-62 .856 Howard Komives 1963-64 **Most Personals** Clarence Yackey 1953-54 113 Charles Share 1948-49 54 Most Disgualifications 12 Al Bianchi 1952-53 1953-54 6 Al Bianchi Clarence Yackey

28

MAC

MAC

- 52 James Darrow vs. Marshall
 - at BG, 2-27-60.

MOST POINTS IN ONE SEASON

Player	Year	G	FG	FT	Total
Howard Komives		23	292	260	844
James Darrow		24	289	127	705
Al Bianchi		24	226	148	600
Charles Share		30	204	188	596
Al Bianchi		27	212	172	596
James Gerber		27	221	113	555
Bob Dwors		24	204	145	553
Nate Thurmond		27	206	124	536
Walt Piatkowski		24	227	80	534
James Darrow		25	215	97	527
Howard Komives		25	196	134	526
Charles Share		31	193	135	521
James Darrow		23	211	86	508
Wyndol Gray		22	200	103	503
James Gerber		23	174	125	473
Don Otten		32	188	94	470

CAREER SCORING

Player	Fr.	So.	Jr.	Sr.	Total
Howard Komives, '64		526	464	844	1834
James Darrow, '60		508	527	705	1740
Charles Share, '50		367	521	596	1730
James Gerber, '54		467	555	473	1495
Al Bianchi, '54		291	596	600	1487
Nate Thurmond, '63		427	393	536	1356
Don Otten, '46	108	282	452	470	1312
Stanley Weber, '50		254	243	284	1036
Walt Piatkowski, '68		441	534	534	975
Wyndol Gray, '47		408			911
Mac Otten, '49	21	275	288	307	891
James McDonald, '59		324	299	255	878
Bob Dwors, '65		29	225	553	807
John Payak, '49	161	220	200	217	798
Leo Kubiak, '48	110	246	189	238	783
Lou Drago, '54		153	231	327	711

CAREER RECORDS

	(4 Y	EARS)	
Most Points	1730	Charles Share	1946-50
Highest Point Avg.	14.3	Charles Share	1946-50
Most FG Attempted	1471	Charles Share	1946-50
Most FG Made	635	Charles Share	1946-50
Highest FG Pct.	.432	Charles Share	1946-50
Most FT Attempted	711	Charles Share	1946-50
Most FT made	460	Charles Share	1946-50
Most PF	349	Charles Share	1946-50
Most Games	126	Eugene Dudley	1946-50
	(3 Y	EARS)	
Most Points	1834	Howard Komives	1961-64
Highest Point Avg.	25.8	Howard Komives	1961-64
Most FG Attempted	1506	Howard Komives	1961-64
Most FG Made	715	James Darrow	1957-60
Highest FG Pct.	.523	Tom Baker	1961-64
Most FT Attempted	609	Howard Komives	1961-64
Most FT Made	516	Howard Komives	1961-64
Most PF	295	Al Bianchi	1951-54
Most Games	93	Emerson Speicher	1946-49

ALL-TIME

BOWLING GREEN STATE UNIVERSITY

BASKETBALL RESULTS

1915-16

	Coach: F. G. Beyerman	
BG	0	PP.
15	at Eastern Michigan	33
26	DEFIANCE	_10
13	at Bluffton	_74
41	WOODVILLE	
	NORMAL	. 18
10	at Woodville	_17
14	Toledo	_16
31	at Findlay	_55
20	FINDLAY	_14
14	BLUFFTON	.21
22	E. MICHIGAN	_36
14	at Defiance	
	Won 3, Lost 8	

1916-17

BG		OPP.
18	Toledo	
22	at Kent State	
16	DEFIANCE	59
31	at Findlay	
20	FINDLAY	
15	at Defiance	
13	at Toledo	21
53	KENT STATE	
	Won 2, Lost 6	

1917-18

BG		OPP.
43	BG Merchants	
27	at Eastern Michigan	n 31
21	at Adrian	
12	at Bluffton	
30	at Findlay	21
54	TOLEDO	
26	DEFIANCE	
29	BLUFFTON	20
30	ADRIAN	31
51	FINDLAY	
	Won 6, Lost 4	

1918-19

BG		OPP.
16	Ypsilanti	
78	FINDLAY	
25	BLUFFTON	
11	at Bluffton	
17	at St. John's	
25	ST. JOHN'S	
30	DEFIANCE	
	Won 2, Lost 5	

1919-20

OPP

	1717-20	
BG		OPP.
18	at Ypsilanti	
15	at St. John's	
30	DEFIANCE	
25	at Findlay	
19	ST JOHN'S	
38	at Kent State	8
20	at Defiance	
25	BLUFFTON	
21	KENT STATE	
19	FINDLAY	
11	Ypsilanti	
12	at Bluffton	
11	TOLEDO	
	Won 4 Lost 9	

Won 4, Lost 9

1920-21

BG	0	PP.
20	DEFIANCE	
22	KENT STATE	. 27
11	at Findlay	_26
25	TOLEDO	_13
30	CEDARVILLE	
19	at Bluffton	
21	at Toledo	
22	at Defiance	
24	WILMINGTON	.22
25	at Kent State	27
17	FINDLAY	.14
38	PERRYSBURG CITY	17
21	at Wilmington	.19
21	at Cedarville	_31
23	ALUMNI	.21
	Won 7, Lost 7	

1921-22

Coach: F. C. Kriege

	Coach: E. C. Krieger		
BG		OPP.	
21	BALDWIN-		
	WALLACE		
20	DEFIANCE	23	
27	KENT STATE	10	
29	at Findlay		
22	at Ashland	28	
28	at Kent State		
21	at Baldwin-Wallace		
15	TOLEDO		
15	BLUFFTON		
30	ASHLAND		

15	at Toledo	
20	at Defiance	
17	at Bluffton	
	FINDLAY	
	Won 4, Lost 10	

	Coach: Allen W. Sny	der
B	G	OPP.
32	at Toledo	
24	at St. John's	
28	FINDLAY	
27	TOLEDO	
25	at Defiance	
31	at Ashland	
19	BLUFFTON	
41	ST. JOHN'S	
29	BALDWIN-	
	WALLACE	
19	at Findlay	17
35	DEFIANCE	
21	at Bluffton	
21	ASHLAND	
	Won 9, Lost 4	

1923-24

	Coach: R. B. McCand	
BG		OPP.
15	at Dayton	
19	at Toledo	30
21	at St. John's	
15		
46	FINDLAY	
25	BLISS	
24	DAYTON	30
22	at Bluffton	
28	at Wilmington	53
20	DEFIANCE	
27	DETROIT CITY	32
29	at Bliss	
25	at Baldwin-Wallace	30
24	BLUFFTON	
39	ST. JOHN'S	
15	at Defiance	22
24	TOLEDO	28
29	at Findlay	
	Won 3, Lost 15	

1924-25

(Coach: Warren E. St	eller
BG		OPP.
25	HUNTINGTON	
42	at Findlay	
24	at Detroit City	
30	BLUFFTON	
20	at Defiance	42
15	TOLEDO	

28	DETROIT CITY	
28	at St. John's	
35	BLISS	
21	at Bluffton	
15	DAYTON	
41	at Toledo	
27	DEFIANCE	
41	FINDLAY	
	Won 9, Lost 5	

1925-26 Coach: Paul E. Landis

BG		OFP.
35	OHIO NORTHER	N_12
42	ADRIAN	
52	FINDLAY	
38	at Bluffton	
25	DEFIANCE	24
40	URBANA	
33	at Defiance	30
36	BLUFFTON	
29	at Oberlin	
28	at Bliss	
26	at Urbana	
35	at Findlay	
47	KENT STATE	
	Won 10, Lost 3	

1926-27

BG		OPP.
30	HEIDELBERG	
25	OHIO NORTHERN	N _38
31	ST. JOHN'S	
30	at Bluffton	
37	TOLEDO	33
30	at Wilmington	34
26	at Dayton	
36	ANTIOCH	
41	at Findlay	
29	at Defiance	
45	at Toledo	
51	FINDLAY	
29	BLUFFTON	
27	at Capital	
44	ANTIOCH	
34	WILMINGTON	
42	ASHLAND	
37	DAYTON	38
30	DEFIANCE	23
	Won 12, Lost 7	

Won 12, Lost 7

1927-28

BG	1727-20	OPP.
29	WITTENBERG	49
27	at Ohio Northern .	

37	at Bliss	_38
41	at Capital	_24
60	at Findlay	_39
31	OHIO NORTHERN	_ 40
33	BLUFFTON	31
28	at Dayton	_48
30	ELON, N. C	_40
27	FINDLAY	
29	at Toledo	
32	at Bluffton	
43	DEFIANCE	_28
34	TOLEDO	.23
35	at Defiance	
31	DAYTON	
	Won 9, Lost 7	

BG		OPP.
23	BALDWIN- WALLACE	20
34	at Ohio Northern	
23	WITTENBERG	
30	CAPITAL	
46	at Western Reserve	44
20	KENT STATE	
32	at Findlay	
29	MOUNT UNION .	
21	DEFIANCE	
35	at Bluffton	27
42	OHIO NORTHERN	N_17
17	HEIDELBERG	
30	FINDLAY	
17	at Toledo	16
25	BLUFFTON	
22	at Defiance	
44	TOLEDO	
	Won 6, Lost 11	

1929-30

BG	0	PP.
33	KENYON	
13	BALDWIN- WALLACE	32
31	CASE	
28	at Western Reserve _	.42
31	at Bluffton	
27	OHIO NORTHERN	
36	FINDLAY	
23	BLUFFTON	_22
27	at Mount Union	48
30	at Kent State	
38	at Ohio Northern	
28	at Defiance	40
27	TOLEDO	
54	at Findlay	_40

24	DEFIANCE	
24	at Toledo	
	Won 5, Lost 11	

1930-31

BG	0.	PP.
32	at Western Reserve _	38
29	OTTERBEIN	.27
19	BALDWIN-	
	WALLACE	30
17	at Detroit City	
26	BLUFFTON	_24
38	at Findlay	_42
23	OHIO NORTHERN	_14
35	at Toledo	
35	DETROIT CITY	_24
38	DEFIANCE	_28
24	at Bluffton	
29	FINDLAY	_20
27	at Ohio Northern	30
31	TOLEDO	_20
15	at Defiance	_14
	Won 10, Lost 5	

1931-32

BG		OPP.
38	KENYON	17
33	at Ohio Northern	
20	at Hiram	
30	at Western Reserve	
28	at Otterbein	29
29	BLUFFTON	
28	at Findlay	
22	MARIETTA	
32	at Defiance	
26	TOLEDO	
30	FINDLAY	
44	DEFIANCE	16
24	at Baldwin-Wallace	30
31	at Fenn	
40	at Bluffton	
33	OHIO NORTHERM	N_32
25	HIRAM	
32	at Toledo	
	Won 6, Lost 12	

1932-33

OPP

(JPP.
BLUFFTON	
DETROIT CITY	
OTTERBEIN	
OHIO NORTHERN	1_42
at Toledo	35
ALUMNI	
BALDWIN- WALLACE	19
	BLUFFTON DETROIT CITY OTTERBEIN OHIO NORTHERN at Toledo MARIETTA ALUMNI

21	at Findlay	
39	HEIDELBERG	
30	at Bluffton	
32	at Ohio Northern	
51	DAYTON	28
46	TOLEDO	
	Won 9, Lost 5	

BG		OPP.
30	at Baldwin-Wallace	
35	at Kent State	
46	BLUFFTON	
27	at Dayton	
29	TOLEDO	
35	at Ohio Northern .	
24	FINDLAY	
39	ALUMNI	
35	at Otterbein	
34	MARIETTA	29
32	at Bluffton	
23	HEIDELBERG	
33	OHIO NORTHERN	N 20
16	at Toledo	
35	at Detroit City	
	Won 10, Lost 5	

1934-35

BG		OPP.
41	KENT STATE	
39	at Ashland	
41	OTTERBEIN	
22	at Toledo	
32	MARIETTA	
30	at Ohio Northern	
39	CAPITAL	
47	ALUMNI	
46	HEIDELBERG	
26	BALDWIN- WALLACE	
36	at Ohio Chiropody .	
25	at Hiram	
49	OHIO NORTHERN	1.56
35	at Heidelberg	46
22	TOLEDO	
	Won 6, Lost 9	

1935-36

BG		OPP.
33	FINDLAY	
37	ASHLAND	
18	at Otterbein	
38	TOLEDO	
25	at Marietta	
28	at Capital	

40	OHIO NORTHERN 3	89
24	at Mount Union4	8
24	at Kent State	27
25	WITTENBERG2	8
30	at Ohio Northern	8
38	at Heidelberg3	2
45	HEIDELBERG	6
24	at Toledo4	0
38	HIRAM2	3
	Won 7 Lost 8	

1936-37

OPP. BG BLUFFTON 32 19 at Ohio Northern _____27 25 CAPITAL 31 OTTERBEIN 47 21 31 50 **OHIO NORTHERN** 49 26 25 30 at Defiance ______36 29 HEIDELBERG _____27 at Denison47 31 38 at Findlay _____ 47 DENISON ______39 47 14 at Wittenberg _____50 31 Won 4, Lost 11

1937-38

OPP. BG OHIO NORTHERN 42 50 34 at Detroit Tech _____28 42 MOUNT UNION40 36 49 KENT STATE _____ 32 49 55 49 at Ohio Northern43 WITTENBERG ____43 40 34 at Cleary Jr. College _32 32 at Michigan Normal _24 47 CLEARY JR. COLLEGE22

Won 16, Lost 4

BG		OPP.
46	Giffin Jr. College .	
39	BLUFFTON	
48	MICHIGAN NORMAL	41
33	at Kent State	
36	at Grand Rapids	
42	at Toledo DeSales	
31	HEIDELBERG	
43	MARIETTA	
21	Mount Union	
27	at Hiram	
50	DETROIT TECH	
49	at Defiance	
39	WOOSTER	
47	at Findlay	
30	at Wittenberg	50
33	at Youngstown	
54	CAPITAL	
39	OTTERBEIN	
57	at Heidelberg	
	Won 12, Lost 7	

1939-40

BG		OPP.
48	at Bluffton	
44	DEFIANCE	
31	YOUNGSTOWN	
47	at Ashland	
39	at Detroit Tech	
57	at Grand Rapids	
44	at Lawrence Tech .	
39	at Michigan Norma	1 _ 28
57	at Heidelberg	
29		
61	TOLEDO DESALES	5 . 38
42	at Capital	
33	at Wooster	
34	MOUNT UNION .	
40	at Marietta	
44	at Otterbein	
53	HEIDELBERG	28
53	OBERLIN	
40	WITTENBERG	
28	KENT STATE	
50	FINDLAY	
	Won 16, Lost 5	

1940-41

BG		OPP	
41	BLUFFTON)
39	LAWRENCE	TECH 45	;
45	at Findlay		>
24	ASHLAND	30)

07	Akron at Kent	80
27		
30	Kent at Akron	
41	BALDWIN-	
	WALLACE	
47	CAPITAL	
51	at Muskingum	
38	MARIETTA	
44	at Mount Union	
36	at John Carroll	
35	FINDLAY	
47	at Hiram	
53	at Heidelberg	
29	WOOSTER	
39	MICHIGAN	
	NORMAL	40
38	at Toledo DeSales	
28	at Wittenberg	
50	OTTERBEIN	
45	HEIDELBERG	
	Won 10, Lost 11	

1941-42

BG		OPP.
53	BLUFFTON	
37	DETROIT TECH	
38	KENT STATE	
37	at Michigan Normal	43
38	MOUNT UNION	
35	at Baldwin-Wallace	45
33	MUSKINGUM	44
42	at Ashland	41
31	HIRAM	
39	at Wooster	
57	HEIDELBERG	50
45	at Oberlin	48
54	at Findlay	
64	at Marietta	
64	at Capital	
45	WITTENBERG	
43	A TANK	
28		
32	at Heidelberg	
32	FINDLAY	40
	Won 8, Lost 12	

1942-43

C	oach: Harold Ander	rson
BG		OPP.
57	BLUFFTON	
73	CAMP PERRY	
64	TOLEDO NAVAL	14
70	HILLSDALE	
63	ASHLAND	
64	MICHIGAN NORMAL	

64	WAYNE	_41
62		
78		
70	at Ohio Northern	_47
40	at Findlay	_23
65	ROMULUS AIR BASE	
49	OHIO NORTHERN	. 28
59	at Toledo Naval	_34
53	at Youngstown	
51	at Kent State	
42	at Ohio University	51
59	at Muskingum (OT)	65
38	at Akron	.47
52	BALDWIN- WALLACE	42
58	HEIDELBERG	.52
36	CAMP PERRY	.24
24	at Dayton	_41
	Won 18, Lost 5	

BG	0	PP.
64	TOLEDO NAVAL	.42
50	CAMP PERRY	
66	FORT HAYES	40
49	Toledo Sun Oil	
64	Cleveland Naval	_27
59	Ohio Northern	
52	GROSSE ILE NAVAL	
41	at Great Lakes	63
69	OHIO UNIVERSITY	47
73	at Oberlin	_42
53	at Oberlin CAMP ELLIS	38
53	DENISON	39
39	at Patterson Field	. 29
48	at Grosse Ile Naval .	40
54	PATTERSON FIELD	
84	at Case	
66	OHIO WESLEYAN	_ 26
56	BLUFFTON	
68	OHIO NORTHERN	. 46
63	at Toledo Naval	28
37	GREAT LAKES	_44
55	at Denison	71
44	at Baldwin-Wallace .	26
59	at Miami	49
76	at Ohio Wesleyan	_ 39
40	St. John's	44
	Won 22, Lost 4	

1944-45

BG		OPP.
75	LOCKBOURNE AIR BASE	43
103	CAMP PERRY	
52	West Kentucky	
63	CRILE GENERAL HOSPITAL	
57	at Ohio University	
65	at Romulus Air Ba	se 50
60	ROMULUS AIR BASE	
67	ASSUMPTION COLLEGE	
66	at Oberlin	
69	at Denison	
68	CASE	
57	at Great Lakes	80
72	Long Island	
78	OHIO WESLEYAN	N . 46
70	BALDWIN- WALLACE	
51	DENISON	
90	DENISON CAMP PERRY	
69	Fort Knox	
68	OBERLIN	
78	WESTMINSTER .	
67	at Ohio Wesleyan	53
64	GREAT LAKES_	
54	at Baldwin-Wallace	
74	at Case	
60	Renesselaer Poly Tech	
57	St. John's	44
54	DePaul	
61	N. Y. University	
	Won 24, Lost 4	

1945-46

BG

OPP.

57	ROMULUS AIR BASE	
83	BLUFFTON	
84	OHIO NORTHERN	. 33
42	TOLEDO NAVAL	. 28
66	HILLSDALE	
64	E. Kentucky	44
60	CRILE GENERAL HOSPITAL	31
75	DEFIANCE	_34
54	DePaul	59
54	VALPARAISO	
78	U. OF OREGON	36
51	Long Island	_49
63	Western Ontario	_30
50	GREAT LAKES	_52

65	PUERTO RICO	33
56	W. MICHIGAN	37
63	Holy Cross	69
63	at Gannon	42
68	DAYTON	37
49	OHIO U	_41
72	Valparaiso	_49
58	XAVIER	
63	FINDLAY	
55	Camp Atterbury	_61
93	JOHN CARROLL	
50	Hamline	
48	Oklahoma A & M	
80	at Hillsdale	_38
59	at Great Lakes	_49
66	FINDLAY	34
59	at Western Michigan	. 58
79	Rhode Island State _	
	Won 27, Lost 5	

BG		JPP.
46	TIFFIN	42
63	KENT STATE	47
71	DEFIANCE	
88	OHIO NORTHERN	_ 39
65	at Central Michigan	_58
60	PEPPERDINE	
57	BLUFFTON	45
57	KALAMAZOO	
39	Western Kentucky	
75	Wilmington	41
55	at Boston	
45	at City College	
	(of N. Y.)	52
70	at Syracuse	
63	ALBION	
40	at Loyola	
43	at Western Kentucky	
66	LOYOLA	
42	at Western Michigan	_53
43	at Xavier	
60	Baldwin-Wallace	
66	Gannon	
69	Univ. of Havana	
65	at Ohio University	
45	Loyola	
59		
60	YOUNGSTOWN	
69	W. MICHIGAN	52
72	at Findlay	
69	CENTRAL MICH.	
62	XAVIER	
73	at Valparaiso	53

77	John Carroll	
66	VALPARAISO	
30	FINDLAY	
	Won 28, Lost 7	

1947-48

DD

BG		OPP.
84	TIFFIN	17
75	DEFIANCE	
80	ASSUMPTION	
73	BLUFFTON	
95		
102	DETROIT TECH	31
72	at City College	
	of N. Y	
44	Duquesne	
67	OHIO U	
47	TEXAS CHRISTIAN	04
~	CHRISTIAN	
95	S. CAROLINA	13
75	W. KENTUCKY	04
50	at Loyola	
80	BROWN	
81	ALBION	
54	XAVIER	
68	LOYOLA	
66	at Findlay	
66	at Marquette	
75	at Youngstown	
49	at Xavier	
52	at W. Kentucky	
71	DAYTON	
74	at Boston	
96	at American International	10
63	at Syracuse	
62	Kent State	
88	Baldwin-Wallace	
74	MARQUETTE	
64	John Carroll	
42	at Toledo	
90	FINDLAY	
53	St. Louis	
	Won 27, Lost 6	

1948-49

1777

0	PP.
BLUFFTON	26
HILLSDALE	46
Long Island at N.Y.	64
at Western Kentucky	. 60
Holy Cross	72
Valparaiso	44
S. CAROLINA	
	BLUFFTON HILLSDALE Long Island at N.Y at Western Kentucky Holy Cross Loyola Valparaiso S. CAROLINA

77	BELOIT	
38	at Loyola	
65	at Xavier	53
70	at Kent State	63
60	Baldwin-Wallace	
61	Kentucky	
79	MARQUETTE	
62	DUQUESNE	48
59	XAVIER	
57	VILLANOVA	
57	LASALLE	45
83	John Carroll	
72	W. KENTUCKY	
59	at Marquette	
77	at Ohio University _	
56	at Dayton	
65	at Toledo	
85	Loyola	72
86	TOLEDO	
77	St. John's	
80	St. Louis	
39	San Francisco	49
82	Bradley	77
	Won 24, Lost 7	

BG		OPP.
111	TIFFIN	
99	HILLSDALE	40
72	BLUFFTON	39
73	GUSTAVUS	
	ADOLPHUS	41
57	W. Kentucky	78
71	Evansville	73
55	E. Kentucky	64
69	Tampa	48
74	WILLIAM AND	
	MARY	
75	LOYOLA OF L.A	
59	PEPPERDINE	
70	Holy Cross	71
63	at Loyola	59
75	BRIGHAM YOUNG	
	YOUNG	50
63	Long Island	66
62	LaSalle	
57	at Toledo	
74	OHIO U	
81	DAYTON	
48	San Jose	49
84	St. Mary's	60
67	at Loyola of L.A.	64
87	W. Kentucky	103
65	LOYOLA	67
78	Baldwin-Wallace	

55	Toledo	- 58
75	LAWRENCE	
	TECH	- 65
64	OKLA. CITY	. 44
79	at Beloit	- 85
73	at DePaul	_ 55
	Won 19, Lost 11	

1950-51

	OPP.
GUSTAVUS	
at Dayton	57
TAMPA	
MIAMI	50
Ohio University	
Miami	
Holy Cross	
COLBY	
at Loyola	69
Long Island	
LaSalle	
at Toledo	
LOYOLA	63
MARQUETTE	
W. Kentucky	69
KENT STATE	
W. Kentucky	
Baldwin-Wallace	
at Lawrence Tech	
Holy Cross	
JOHN CARROLL	
at Ohio University	70
at DePaul	
at Marquette	
Won 15, Lost 12	
	GUSTAVUS ADOLPHUS at Dayton TAMPA ARK. STATE MIAMI TEXAS TECH Ohio University Miami Holy Cross COLBY at Loyola Long Island LaSalle at Toledo LOYOLA MARQUETTE W. Kentucky KENT STATE W. Kentucky Baldwin-Wallace at Lawrence Tech Holy Cross JOHN CARROLL at Ohio University Toledo at DePaul at Marquette Won 15, Lost 12

1951-52

OPP.

76 **GUSTAVUS** ADOLPHUS 63 .42 HILLSDALE _ 77 at W. Kentucky ... 89 57 at Duquesne70 52 .58 70 NIAGARA LOYOLA OF 94 .69 SOUTH _68 83 HAMLINE .83 77 at Loyola _ 68 76 Dartmouth .79 68 DUQUESNE . .53 54 at Toledo

BG

63	LOYOLA	59
90	OHIO U	74
56	at Miami	
76	W. ONTARIO	
72	at N. C. State	
67	at Stetson	71
78	at Miami (Fla.)	
63	at Loyola of South	_ 49
68	MARQUETTE	
68	DAYTON	7_
89	at Kent State	79
57	TOLEDO	61
68	at Marquette	67
95	at Baldwin-Wallace .	
82	Loyola	
75	W. KENTUCKY	
	Won 17, Lost 10	

BG		
73	at Hamline	
92	HILLSDALE	
83	GUSTAVUS ADOLPHUS	
55	at Niagara	
56	DUQUESNE	
62	LAWRENCE TECH	
58	Oklahoma City	
56	Penn State	
75	Tulsa	79
78	at Bradley	
88	at Detroit	
76	at Western Ontario	61
80	at Toledo	
87	JOHN CARROLL	
71	MIAMI	90
58	at Ohio University	
60	at Western Kentucky	_ 71
70	at Loyola KENT STATE	
81	KENT STATE	
50	TOLEDO	
88	LOYOLA OF SOUTH	
	SOUTH	
63	at Duquesne	92
88	BALDWIN-	
	WALLACE	
57	at Marquette	
36	W. KENTUCKY	
56	at Dayton	81
39	LOYOLA	77
	Won 12, Lost 15	

1953-54

BG		OPP.
78	DETROIT	
92	at Kent State	
79	at Miami	
91	W. RESERVE	60
78	at W. Michigan	
79	at Loyola	65
60	at Lawrence Tech .	67
98	W. ONTARIO	
78		
84	at John Carroll	
78	at Ohio University	
87	at Marshall	
86		
82		
82	MARSHALL	
75	TOLEDO	71
78	OHIO U	74
59	at Western Reserve	_ 50
96	MIAMI	
52	at Duquesne	79
07	DAYTON	
95	W. MICHIGAN	62
88	Wichita	
81	Western Kentucky	
	Won 17, Lost 7	
TAT	on 10 Lost 2 in MA	-

1954-55

	1734-33	
B		OPP.
68	HILLSDALE	71
80	W. ONTARIO	57
60	at Detroit	91
75		
39	at Dayton	109
80		69
63	LOYOLA	82
86	at Western Reserve	83
55	at Miami	89
69	at Toledo	
76	at W. Michigan	
77	OHIO U	
69	W. KENTUCKY	
64	KENT STATE	_ 73
54		
61	TOLEDO	
56		101
89	MARSHALL	91
70	at Ohio University .	
69	at Marshall	91
80	The second	
70	at Kent State	_ 74
	Won 6, Lost 16	
	Won 5, Lost 9 in MAG	2

0.00

BG		OPP.
84	FINDLAY	80
93	FINDLAY W. MICHIGAN	89
72	MIAMI	93
60	DETROIT	
66	at Western Ontario	- 71
81	HILLSDALE	53
65	E. Kentucky	94
79	Morehead	111
92	Arizona	- 75
68	at Loyola W. MICHIGAN	77
63	W. MICHIGAN	
65	at Miami	74
69	at Toledo	
70	KENT STATE	- 72
54	at Duquesne	76
81	OHIO U	83
57	at W. Kentucky	_ 70
60	at Toledo	. 73
85	MARSHALL	. 87
72	CANISIUS	85
74	at Ohio University	- 78
91	at Marshall	. 95
91	at Kent State	. 93
	Won 4, Lost 19	
V	Von 1, Lost 11 in MAG	C

Won 1, Lost 11 in MAC

1956-57

BO	3	OPP.
90	W. ONTARIO	
89		
59	DUQUESNE	
55	at Miami	
67	at Detroit	
87	see or on seven menter	
88	KENT STATE	66
91	at Western Michiga	n _72
56	at Brigham Young	
69	at Brigham Young	
59	MIAMI	
56	at Toledo	
80	OHIO U	
80	MARSHALL	
94	W. MICHIGAN	
67	at Marquette	
83	LOYOLA	
80	at Ohio University	
66	at Marshall	
72	at Toledo	
75	at Kent State	80
70	at Canisius	
72	FINDLAY	
	Won 14, Lost 9	
	Won 7 Lost 5 in MA	C

Won 7, Lost 5 in MAC

1957-58

no		OPP.
BG		
	FINDLAY	
	HILLSDALE	
64	MIAMI	70
82	DEPAUL	
	CANISIUS	
65	OHIO U	60
81		77
86	at W. Ontario	60
104	W. MICHIGAN	
67	TOLEDO	
74		
73	DETROIT	
65	at W. Kentucky	83
51	at Kent State	60
74	MARSHALL	76
73		
74	at Toledo	69
87	at Marshall	101
82	at Ohio University	_ 84
91	MARQUETTE	
53		
65	at Loyola	
75		
	Won 15, Lost 8	
V	Von 6, Lost 6 in MA	C

1958-59

BG OPP. 102 HILLSDALE _____64 70 at DePaul _____73 Wichita 85 65 Duquesne 92 Xavier 86 at Canisius _____76 W. KENTUCKY61 76 68 KENT STATE _____59 at Detroit 79 .85 62 at Marquette _____73 67 at Ohio University89 88 OHIO U. _____67 80 _70 86 LOYOLA 94 MARSHALL _____81 Won 18, Lost 8 Won 9, Lost 3 in MAC

BC	3	OPP.
99		
67	at Michigan State	
80		
68	DEPAUL	
72		
61	Tulsa	
78	Oklahoma City	
82		
65	at Duquesne	
60		
72	OHIO U	
86	TOLEDO	
73	MIAMI	
76	at Kent State	
61	at W. Kentucky	
75	at Marshall	
93	at Miami	
56	at Toledo	76
85	KENT STATE	71
70	at Ohio U	
90	W. MICHIGAN	
90	MARSHALL	
70	at Loyola	
68	DETROIT	
	Won 10, Lost 14	
	Won 6 Lost 6 in MA	C

Won 6, Lost 6 in MAC

1960-61

BC		OPP.
79	HILLSDALE	
52	at Canisius	
67	MICH. STATE	70
56	W. ONTARIO	
50	at Notre Dame	61
68	DUQUESNE	
60		
78	L. A. STATE	82
78	W. MICHIGAN	
61	OHIO U	
66		
62	at Miami	
58	KENT STATE	
74		
58	at Marshall	64
66	LOYOLA	
84	MIAMI	
67	TOLEDO	63
66	the sector office to the sector	
72		
60		
80		
95	FINDLAY	
76	at Detroit	
	Won 10, Lost 14	
	Won 4, Lost 8 in MAG	2

1961-62

200		OPP.
BG		OPP.
78		
85		
74		66
94	at Western Ontario	
44	at Duquesne	
77	at Michigan	
70	Seattle	
69	Wichita	
47	Houston	45
73	at Western Michigan	n _72
64	at Ohio University .	62
66	TOLEDO	
85	MIAMI	
68	at Kent State	
68	MARSHALL	
94	at Miami	61
59	at Toledo	
73	at Marshall	
82	KENT STATE	
83	OHIO U.	
83	DEPAUL	
84	W. MICHIGAN	
89	DETROIT	
68	at Loyola	
55	at Butler	
	Won 21, Lost 4	
-		~

Won 11, Lost 1 in MAC

1962-63

BG OPP. W. ONTARIO _____46 97 86 MIAMI 83 at W. Kentucky 58 57 St. Joseph's _____ 58 80 Manhattan 67 LaSalle _73 74 56 at Toledo60 53 at DePaul _ 55 60 at Canisius 59 80 TOLEDO 48 92 LOYOLA _75 82 at W. Michigan75 77 Notre Dame _72

60	Mississippi State .	65
	Won 19, Lost 8	
1	Won 9, Lost 3 in MA	IC .
	1963-64	
C	oach: Warren Schol	
BG		OPP.
98	HILLSDALE	
81	at Michigan State	
65	at Notre Dame	
61	at Miami	68
57	WITTENBERG .	78
79	at Ohio University	
80	TOLEDO	76
85	at W. Michigan	95
63	at Kent State	
59	MIAMI	
107	and the second se	
87	at W. Ontario	37
71	at Toledo	90
76		
82	KENT STATE	68
104		
83	at Loyola	
101	W. MICHIGAN .	
106	MARSHALL	
94	CANISIUS	62
88	at Detroit	106
89	DEPAUL	
106	at Marshall	72
	Won 14, Lost 9	
1	Von 7, Lost 5 in MA	C
	1964-65	
BG		OPP.
77	W. KENTUCKY .	
62	at Illinois	100
56	at Wisconsin	87

at St. Joseph's 60

W. MICHIGAN 77

at Syracuse ______ 80 at Canisius ______ 63

at Toledo 91

at Ohio University ... 77

 72
 NOTRE DAME
 88

 83
 at W. Michigan
 81

 114
 MARSHALL
 93

 73
 DETROIT
 75

 88
 LOYOLA
 82

 108
 at Marshall
 94

at Providence

Won 9, Lost	15
Won 6, Lost 6 in	MAC
1965-66	
	0

BG		OPP.
91	BALL STATE	74
70	at Michigan	108
59	MICH. STATE	
55	ST. JOSEPH'S	98
89	SYRACUSE	106
77	at Notre Dame	85
79	Oklahoma City	103
70	Wyoming	105
85	Texas A & M	
66	at Toledo	85
87	at W. Michigan	81
86	at Kent State	83
63	MIAMI	65
74	N. ILLINOIS	72
90	at Marshall	83
74	at Miami	62
87	at Ohio University	_ 95
62	DEPAUL	
66	TOLEDO	71
63	W. MICHIGAN	66
66	KENT STATE	79
90	OHIO U	78
70	at Loyola	
105	MARSHALL	95
	Won 9, Lost 15	
1	Von 6, Lost 6 in MA	C
	1000 07	

1966-67

BG

OPP.

97	at Ball State	87
68	WITTENBERG	60
90	MICHIGAN	83
81	WISCONSIN	69
57	at Niagara	68
78	at N. Illinois	79
73	Princeton	87
75		
77	LaSalle	
94	TOLEDO	98
74		
76	KENT STATE	68
62	at Miami	70
72	at DePaul	73
70	at W. Michigan	62
104	FINDLAY	98
82	OHIO U	79
68	MIAMI	75
85	at Marshall	89
83	at Toledo	103
70	W. MICHIGAN	62
59	at Kent State	61
77		76
93	LOYOLA	110
	Won 11, Lost 13	
	Won 5, Lost 7 in MAC	

1966-67 MID-AMERICAN STATISTICS FINAL STANDINGS

Team	W	L	Pct.	Pts.	Opp.
Toledo (Mid-Am)		1	.917	1049	935
Overall		2	.920	2174	1889
Marshall (Mid-Am)		2	.844	944	893
Overall		8	.714	2394	2257
Miami (Mid-Am)		5	.583	811	726
Overall		10	.583	1780	1816
Bowling Green (Mid-Am)		7	.417	925	942
Overall		13	.458	1890	1901
Western Michigan (Mid-Am)	4	8	.333	830	888
Overall		14	.417	1698	1748
Ohio University (Mid-Am)	4	8	.333	869	908
Overall		15	.348	1732	1758
Kent State (Mid-Am)	1	11	.083	753	889
Overall	5	18	.217	1526	1681

TEAM STATISTICS

Off. A	lvg.	Def. A	lvg.	FGI	Pct.	FT1	Pct.	Rbnd.	Avg.
Tol.	87.4	Mia.	60.5	Tol.	.515	Mia.	.758	Ohio	51.6
Mar.	78.7	WMU	74.0	Mia.	.457	Mar.	.714	BG	48.0
BG	77.9	Kent	74.1	BG	.425	BG	.687	Tol.	46.4
Ohio	72.4	Mar.	74.4	Mar.	.424	WMU	.686	Mar.	46.3
Mia.	67.6	Tol.	77.9	Ohio	.415	Kent	.629	WMU	43.0
WMU	69.1	Ohio	75.7	WMU	.410	Tol.	.659	Kent	43.7
Kent	62.8	BG	78.3	Kent	.400	Ohio	.590	Mia.	33.9

1966-67 ALL MID-AMERICAN CONFERENCE TEAM

FIRST TEAM

MAC

Player	School	Ht.	Class	Pt. Avg.
Fred Foster				21.8
George Stone		6-7	Jr. Jr.	24.5
Steve Mix			So.	21.4
Bob Redd	Marshall		Jr.	15.1
Jerry Fisher	Miami	6-1	Sr.	9.0

SECOND TEAM

Walt Piatkowski	Bowling G	reen	Jr.	23.0
Reggie Lacefield	W. Michig	an6-5	Jr.	17.5
Doug Grayson	Kent State		So.	14.5
Bob Allen	Marshall		Jr.	5.8
Bill Backensto	Toledo		Sr.	15.0
Jerry McKee				17.9
Will Babione	Toledo		Jr.	13.2
Bowling Green's Hairston, 6-1, Jr.		Mentions:	Al Dixon,	6-9, Jr.; Al

BG'S MAC SELECTIONS

Year	Player	Team	Year	Player	Team
1953-54	Al Bianchi	1st	1960-61	N. Thurmond	1st
1953-54	Jim Gerber	1st	1961-62	N. Thurmond	1st
1954-55	Bill Rogers	2nd	1962-63	H. Komives	lst
1955-56	Gene Ray	2nd	1962-63	N. Thurmond	Ist
1956-57	Rex Leach	2nd	1962-63	H. Komives	lst
1957-58	Jim Darrow	1st	1963-64	H. Komives	lst
1957-58	C. McCampbell	2nd	1963-64	Tom Baker	2nd
1958-59	Jim Darrow	1 st	1964-65	Bob Dwors	Ist
1958-59	C. McCampbell	2nd	1965-66	W. Piatkowski	1st
1959-60	Jim Darrow	1st	1966-67	W. Piatkowski	2nd

1966-67 INDIVIDUAL MAC STATISTICS

LEADING SCORERS

	G	FG	FT	TP	Ave.
George Stone, Marshall		119	56	294	24.5
WALT PIATKOWSKI, BG		114	48	276	23.0
Fred Foster, Miami		94	74	262	21.8
Steve Mix, Toledo		99	59	257	21.4
Jerry McKee, Ohio		93	29	215	17.9
Reggie Lacefield, WMU		78	55	211	17.5
Jim Davidson, Marshall		78	50	206	17.2
Bob Redd, Marshall		65	52	182	15.1
Bill Backensto, Toledo		67	46	180	15.0
Doug Grayson, Kent State		79	16	174	14.5
Gene Ford, WMU		71	30	172	14.3
AL HAIRSTON, BG		68	27	163	13.6

FIELD GOAL PERCENTAGE

	FGA	FGM	Pct.
Bill Backensto, Toledo		67	.563
JOE HENDERSON, BG		32	.561
Steve Mix, Toledo		99	.541
John Rudley, Toledo		37	.528
Ty Fleming, Kent State		23	.500
George Stone, Marshall		119	.494
Fred Foster, Miami		94	.489
Phil Snow, Miami		42	.488
AL DIXON, BG		51	.486
WALT PIATKOWSKI, BG		114	.473
Mark McClintock, Ohio		50	.472
Clarence Harville, WMU		68	.472

FREE THROW PERCENTAGE

	FTA	FTM	Pct.
Phil Stillings, Miami		27	.900
John Brisker, Toledo		34	.895
George Fannin, Miami		23	.852
George Stone, Marshall		56	.836
Ron Kidney, WMU	29	24	.828
JOE HENDERSON, BG		30	.811
Fred Foster, Miami		74	.779
Mike Hammond, Ohio		28	.750
Dan D'Antoni, Marshall		50	.735
Clarence Harville, WMU		25	.735

REBOUND LEADERS

	No.	Ave.
John Schroeder, Ohio		14.6
Bob Allen, Marshall		12.7
Steve Mix, Toledo		11.8
Norm Curry, Kent State		10.6
AL DIXON, BG		10.5
Jerry McKee, Ohio		10.2
Reggie Lacefield, WMU		9.9
Fred Foster, Miami		9.3
WALT PIATKOWSKI, BG		9.2
Gene Ford, WMU		8.4

MID-AMERIC	CAN CO	ONFER	ENCE ST	ANDING	S
1946-47	w	L	Pct.	Pts.	Opp.
Butler	6	2	.750	511	434
Cincinnati	6	2	.750	484	403
Ohio University	5	3	.625	453	416
Western Reserve	2	6	.250	417	461
Wayne	1	7	.125	311	462
1947-48					
Cincinnati		2	.778	613	506
Butler	4	2	.667	346	207
Ohio University		4	.500	420	444
Miami		5	.375	410	464
Western Michigan		2	.333	177	173
Western Reserve	2	6	.250	413	504
1948-49					
Cincinnati	9	1	.900	717	537
Butler		2	.800	654	499
Western Michigan		6	.400	617	655
Western Reserve		6	.400	590	731
Miami		7	.300	493	571
Ohio University	2	8	.200	537	617
1949-50					
Cincinnati		0	1.000	707	481
Western Michigan	6	4	.600	688	613
Butler	6	4	.600	613	539
Miami		7	.300	545	638
Ohio University		7	.300	572	668
Western Reserve	2	8	.200	540	726
1950-51					
Cincinnati		1	.875	628	474
Western Michigan	4	4	.500	558	532
Miami		4	.500	462	465
Ohio University		4	.500	461	481
Western Reserve	1	7	.125	491	630
1951-52					
Miami		3	.750	919	733
Western Michigan	9	3	.750	854	762
Toledo		4	.667	752	729
Ohio University	6	6	.500	831	819
Cincinnati	5	5	.500	718	629
Kent State	Contraction of the second	7	.300	658	716
Western Reserve	0	12	.000	655	997
1952-53					
Miami		2	.833	1052	821
Toledo		3	.750	863	820
Cincinnati		3	.750	948	881
Western Michigan	6	6	.500	845	862
Ohio University		8	.333	870	918
Kent State		9	.250	896	978
Western Reserve	1	11	.083	813	1007

1953-54	W	L	Pct.	Pts.	Opp.
Toledo		2	.833	919	820
Bowling Green		3	.769	986	922
Miami		5	.583	965	834
Marshall Western Michigan		75	.462 .444	1013 642	1047 672
Kent State	4	9	.250	810	913
Ohio University		7	.417	898	881
Western Reserve	2	9	.182	735	879
1954-55					
Miami	11	3	.786	1132	1005
Marshall		4	.714	1153	1005
Western Michigan	9	5	.643	1119	1089
Ohio University Bowling Green	9	5		1119	1086
Bowling Green	5	9		1021	1087
Kent State		9	.357	1008	1118
Toledo Western Reserve		10 11	.286 .215	936 1070	974 1143
western Reserve	3	11	.419 d	1070	1145
1955-56					
Marshall	10	9	099	1054	070
Miami		24	.833	1054 990	972 899
Western Michigan		5	.583	958	930
Toledo	6	6	.500	878	938
Kent State		7	.417	1002	1031
Ohio University		7	.417	912	946
Bowling Green	1	11	.083	914	990
1057 57					
1956-57			000	1000	010
Miami Marshall		$\frac{1}{4}$.909	1020 1036	850 952
Obio University	0	4 5	.667 .583	1030	952 940
Ohio University Bowling Green	7	5	.583	896	895
Western Michigan		8	.333	960	1087
Toledo	3'	9	.250	809	867
Kent State	2	10	.167	912	1046
1957-58					
Miami	12	0	1.000	927	797
Marshall	9	3	.750	1006	907
Ohio University	7	5	.583	915	879
Bowling Green Toledo		6 8	.500 .333	870 769	836 820
Kent State	3	. 9	.250	641	720
Western Michigan		11	.083	876	1064
1958-59					
*Bowling Green	9	3	.750	906	844
Miami		3	.750	862	811
Ohio University	6	6	.500	889	851
Kent State		6 6	.500	818 941	770 928
Toledo		7	.500	811	829
Western Michigan		11	.083	834	1028
*Won playoff.					
1959-60					
Ohio University	10	2	.833	1004	889
Toledo	9	3	.750	797	702
Miami		6	.500	918	929
Bowling Green		6 7	.500	921 859	946 930
Western Michigan	D	8	.417	859 928	950
Kent State	2	10	.167	880	946
active orace					

10/0 /1					
1960-61			000	0.0.1	0.01
Ohio University		2 4	.833	921	901
Toledo Miami		4 5	.667 .583	813 917	779 913
Miami Marshall		5	.505	832	843
Bowling Green	4	8	.333	812	811
Western Michigan	4	8	.333	855	
Kent State		8	.333	883	934
Active counter			1000		
1961-62					
Bowling Green		1	.917	899	771
Ohio University	8	4	.667	906	876
Toledo	7	5	.583	823	820
Western Michigan		6	.500	914	921
Marshall		6 9	.500	851	843
Miami Kent State		11	.250 .083	833 850	912 923
Rent State			.000	000	040
1962-63					
Bowling Green		3	.750	907	753
Toledo		4	.667	757	704
Ohio University		4	.667	788	753
Miami		4	.667	775	783
Western Michigan		5	.583	858	895
Marshall		11 11	.083 .083	821 707	933 792
Kent State		11	.085	101	194
1963-64					
Ohio University	10	2	.833	951	845
Miami		3	.750	891	752
Bowling Green		5	.583	971	923
Western Michigan		6	.500	984	1017
Kent State		7	.417	801	892
Toledo Marshall		8 11	.333	937 893	915 1082
Waishan		11	.005	055	1004
1964-65					
Ohio University		1	.917	1003	828
Miami	11	1	.917	991	758
Bowling Green		6	.500	931	973
Toledo		6	.500	906	953
Kent State		8	.333	848	936
Western Michigan Marshall		9 11	.250	964 1019	$1043 \\ 1171$
Maisuali	A	11	.005	1015	11/1
1965-66					
Miami		1	.917	884	737
Toledo	8	4	.667	930	880
Bowling Green	6	6	.500	943	943
Ohio University		6	.500	906	920
Marshall	4	8	.333	939	985
Western Michigan		8	.333	927	995
Kent State		9	.250	946	1015
1966-67					
Toledo		1	.917	1049	935
Marshall			.844	944	893
Miami	7	2 5	.583	811	726
Bowling Green	5	7	.417	925	942
Western Michigan	4	8	.333	830	888
Ohio University		8	.333	869	908
Kent State	1	11	.083	753	889

MID-AMERICAN CONFERENCE TEAM RECORDS

	GAME	
Record	School Opponent	Date
118	Most Points West. Mich. Kent	12-11-54
218	Most Points (Both Teams) Marshall (110) Kent (108)	1-28-56
115 (Made 41) Most FGA) Miami Kent	2-21-53
52 (of 78)	Most FG Toledo Kent	2-2-66
61 (Made 42	Most FTA ?) Kent West. Mich.	12-11-54
42 (Of 61)	Most FT Kent West. Mich.	12-11-54
42 (Of 51) 40	West. Mich. Bowling Green Most PF Miami Toledo	1-18-55 2-23-52
40	Most Rebounds	4=40=54
97	Miami Kent	2-21-53
1.1.1	SEASON	
12	Most Wins Miami (12-0)	1957-58
1054	Most Points Marshall (12 games)	1955-56
87.8	Highest Pt. Avg. Marshall	1955-56
1106	Most FGA West. Mich	1951-52
407 (of 994)	Most FG Marshall	1964-65
.515 (418 of 81	1) Highest FG Pct. Toledo	1966-67

470 (418 of 811)

295

.795 (261/328)

ALL-TIME MAC STANDINGS

Most FTA

Most FT

Kent Highest FT Pct. Marshall 1953-54

1956-57

1957-58

Kent (12 games)

Team	W	L	Pct.	Tot. Games
Miami		80	.655	232*
Toledo		84	.567	194
Ohio		104	.565	239*
Bowling Green	93	79	.541	172*
Marshall		90	.474	171
Western Michigan	95	127	.428	222
Kent State		141	.266	192

*Includes 1959 and 1965 Playoff Games

MID-AMERICAN CONFERENCE INDIVIDUAL RECORDS GAME **Most Points** 52 Jim Darrow (BG) TU 1-13-60 52 2-27-60 Jim Darrow (BG) Mar. Most FGA 36 Jim Gerber (BG) Mar. 1-23-54 Most FG 22 Jim Darrow (BG) Mar. 2 - 27 - 60Most FTA 25 John Ayling (TU) Bowling Green 2-3-65 Most FT 22 Jim Ray (TU) Ohio U. 2-27-56 Rebounds Wayne Embry (Mia.) Kent Charlie Slack (Mar.) Miami 34 2-16-57 34 1-6-54 SEASON **Most Points** 427 Howard Komives (BG) Avg. 35.5 1963-64 Most FGA Howard Komives (BG) 344 1963-64 Most FG 149 Jim Darrow (BG) 1959-60 Highest FG Pct. .597 Tom Baker (BG) 74/124 1963-64 Most FTA Howard Komives (BG) 167 1963-64 Most FT Howard Komives (BG) 143 1963-64 Highest FT Pct. .900 Phil Stillings (Mia.) 1966-67 Rebounds 264 Charlie Slack (Mar.) 1955-56 Average Rebounds

22.0 Charlie Slack (Mar.)

1955-56

MID-AMERICAN CONFERENCE IN N.C.A.A. TOURNAMENT PLAY

Season	Site Tea	ım	Opponent	
1952-53	Ft. Wayne, Ind. Miami	72	DePaul	74
1953-54	Ft. Wayne, Ind. Toledo	50	Penn State	62
1954-55	Lexington, Ky. Miami	79	Marquette	90
1955-56	Ft. Wayne, Ind. Marshal	1 92	Morehead	107
1956-57	Columbus, O. Miami	77	Notre Dame	89
1957-58	Evanston, Ill. Miami	82	Pittsburgh	77
	Lexington, Ky. Miami	70	Kentucky	94
	Lexington, Ky. Miami	91	Indiana	98
1958-59	Lexington, Ky. BG	71	Marquette	89
1959-60	Lexington, Ky. Ohio	74	Notre Dame	66
	Louisville, Ky. Ohio	54	Georgia Tech	57
	Louisville, Ky. Ohio	87	West. Kentucky	97
1960-61	Louisville, Ky. Ohio	70	Louisville	76
1961-62	Lexington, Ky. BG	55	Butler	56
1962-63	Evanston, Ill. BG	77	Notre Dame	72
	East Lansing, Mich. BG	68	Illinois	71
	East Lansing, Mich. BG	60	Miss. State	65
1963-64	Evanston, Ill. Ohio	71	Louisville	69
	Minneapolis, Minn. Ohi	o 85	Kentucky	69
	Minneapolis, Minn. Ohi	o 57	Michigan	69
1964-65	Bowling Green, Ky. Oh.	io 65	Dayton	66
1965-66	Kent, O. Mian		Dayton	58
1966-67	Lexington, Ky. Toled	o 76	Virginia Tech	82

GENERAL INFORMATION

Name: Bowling Green State University Location: Bowling Green, Ohio Founded: 1910; first classes 1914 Enrollment: 11,885 School Colors: Burnt Orange and Seal Brown Nickname: Falcons Conference: Mid-American Home court: Anderson Arena of Memorial Hall (5,000 capacity) Size of Floor: 94' x 50' (Glass Backboards)

ADMINISTRATION

PresidentDr.	William T. Jerome
Athletic Director	
Business Manager of Athletics	Don Cunningham
Sports Information Director	Jerry Mix
Tickets and Promotion	
Director of Facilities	Dale Herbert

BASKETBALL STAFF

Head Coach	
Assistant Coach	Bob Conibear
	Jim Lessig
Trainer	Bob Livengood
Team Physician	Dr. Henry Vogtsberger
	Glenn Sharp

OTHER ATHLETIC STAFF MEMBERS

Football Coach	Bob Gibson
Soccer and Lacrosse	
Track and Cross Country Coach	
Swimming Coach	
Wrestling Coach	Bruce Bellard
Baseball Coach	Dick Young
Golf Coach	Forrest Creason
Tennis Coach	Bob Keefe
Assistant Football Coach	Bob Dudley
Assistant Football Coach	Jim Ruchl
Assistant Football Coach	
Assistant Football Coach	
Freshman Football Coach	Dick Young
Assistant Football Coach	

TELEPHONE NUMBERS

Athletic Office	 Ext.	3900
Basketball Staff Office	 Ext.	3900
Mr. Fitch's Residence	 352	-7174
Mr. Mix's Residence	 352	-7402

